

WE LOOK Forward To your Continued WATCH!

Mit



OUR MOST VALUABLE INVESTMENTS ARE IN RELATIONSHIPS.



 When Crews & Associates was formed in 1979, the capital base was modest but the vision was bold: to build a solid foundation of long-term client relationships. How? By using a unique combination of product experience, work ethic, integrity and extraordinary service. Over the past 30+ years, that strategy has served us – and our clients – very well. Today, our team is stronger than ever, and we're just as committed to being fully invested.



800.766.2000 • crewsfs.com

INVESTMENT BANKING/PUBLIC FINANCE BONDS • LEASES • LOANS





FEATURES

6 Celebrating 40 years and looking forward to more

We take just a moment to celebrate a milestone: Don Zimmerman's 40 years as executive director of the Arkansas Municipal League. We're thankful for his leadership and look forward to moving forward together.

District 2 VP serves hometown with pride

Searcy Mayor David Morris, the League's 2014-2015 District 2 vice president, has roots in that area going back six generations, and that pride reveals itself in his leadership style as he works to help his hometown thrive.

White River Water Carnival makes splash at 71

Batesville's popular annual event, the White River Water Carnival, this year celebrated its 71st anniversary with a variety of events and food that drew visitors from near and far.

CORRECTION

In the September 2014 issue of *City & Town*, we erroneously listed Blytheville Mayor James Sanders as the 2014-2015 League District 2 vice president. Sanders is the League's 2014-2015 District 1 vice president.




Publisher Don Zimmerman Communications Director Whitnee V. Bullerwell

Advertising Assistant Tricia Zello

Editor Andrew T. Morgan Graphic/Layout Designer Mark Potter

Here's where to reach us: 501-374-3484 • FAX 501-374-0541 citytown@arml.org • www.arml.org



ON THE COVER—Drawn in the style of a political cartoon, League Executive Director Don Zimmerman continues to see the bright future ahead for Arkansas's municipalities, just as he has for 40 years now. Take a look with us at what he's accomplished up to now and where Don sees us going from here, beginning on page 6. Read also inside about Searcy Mayor David Morris, this year's District 2 vice president, and his city's plan for the future. And don't hesitate to register for the 2015 Winter Conference and book your hotel. See that information inside on page 16.—atm

Attorney General Opinions
Calendar
Directory Changes
Economic Development
Engineering
Fairs & Festivals
Grant Money Matters12
League Officers, Advisory Councils
Municipal Mart
Municipal Notes
Obituaries
Parks and Recreation
Planning to Succeed
President's Letter
Professional Directory
<i>Sales Tax Map</i>
Sales Tax Receipts
Turnback Estimates
Urban Forestry
Your Health

City Town (ISSN 0193-8371 and Publication No. 031-620) is published monthly for \$20 per year (\$1.67 per single copy) by the Arkansas Municipal League, 301 W. Second St., North Little Rock, AR 72114. Periodicals postage paid at North Little Rock, Ark. POSTMASTER: Send address changes to *City Town*, P.O. Box 38, North Little Rock, AR 72115.



Dear Colleagues,

As municipal officials, we are all looking for new and innovative ways to improve our communities. One of the best places to find best practices that will work in our cities is by attending the Congress of Cities conference that is hosted each year by the National League of Cities. The speakers at these sessions offer great examples of effective practices in other cities that we can replicate in our own communities. The networking opportunities are always of great benefit

I encourage you to attend the upcoming Congress of Cities, which will take place Nov. 18-22 in Austin,



Texas. Because I am such a strong believer in the value of the National League of Cities, I will be running for Second Vice President of the NLC. I hope you will

The Arkansas Municipal League Advisory Council meetings will take place Oct. 1 through Oct. 10 and members will discuss the final stages of the League's legislative priorities. These are important meetings that will set our agenda for

The League will also be holding a Health and Wellness Seminar at the

League headquarters on Nov. 7. This will be a time to discuss all changes of the Municipal Health Benefit Fund for 2015. I would also like to remind you to register for the 2015 Winter Conference

at the Statehouse Convention Center in Little Rock. You will need to make your reservations directly with the hotel of your choice. I have personally visited the newly renovated Marriott Little Rock. The renovations are now finished and they tell me they are ready to take care of us in a first-class way. I look forward to

All Best Wishes,

Mark Stodola

Mayor, Little Rock President, Arkansas Municipal League

EXECUTIVE COMMITTEE: Mayor Bob McCaslin, Bentonville; Mayor Scott McCormick, Crossett; Clerk/Treasurer Johnny Brigham, Dumas; Mayor Frank Hash, El Dorado; Mayor Larry Bryant, Forrest City; Vice Mayor Kevin Settle, Fort Smith; Mayor Laura Hamilton, Garfield; Mayor Jeff Crockett, Harrison; Alderman Rose Marie Wilkinson, Haskell; City Manager Catherine Cook, Hope; Alderman Reedie Ray, Jacksonville; Clerk/Treasurer Linda Simpson, Lake City; Alderman Sam Angel, II, Lake Village; Mayor Dennis Behling, Lakeview; Mayor Mike Watson, Maumelle; Mayor Joe Smith, North Little Rock; Mayor Sonny Hudson, Prairie Grove; Mayor Mike Kemp, Shannon Hills; Mayor Virginia Hillman, Sherwood; Mayor Doug Sprouse, Springdale; Mayor Harry Brown, Stephens; Mayor Bob Freeman, Van Buren; Mayor Art Brooke, Ward; Alderman Dorothy Henderson, Warren

PAST PRESIDENTS ADVISORY COUNCIL: Mayor Chris Claybaker, Camden; Mayor Tab Townsell, Conway; Mayor JoAnne Bush, Lake Village; Mayor Frank Fogleman, Marion; Mayor Stewart Nelson, Morrilton; Alderman Murry Witcher, North Little Rock; Mayor Mike Gaskill, Paragould; Mayor Jackie Crabtree, Pea Ridge; Mayor Robert Patrick, St. Charles

LARGE FIRST CLASS CITIES ADVISORY COUNCIL: City Manager David Watkins, Hot Springs, Chair; City Director James Calhoun, Arkadelphia; City Clerk Jane Wilms, Bella Vista; Alderman Burton Head, **Bentonville**; Human Resources Manager Kathy Kirk, Benton; City Clerk Heather McKim, Bryant; Aldermen Ann Gilliam, Ed Long, Jon Moore and Director of Operations Eddie Cook, Cabot; Regional Landfill Director Bob Gaston, Helena-West Helena; Mayor Ruth Carney and Assistant City Manager Lance Spicer, Hot Springs; Aldermen Bill Howard and Kenny Elliott, Jacksonville; Aldermen Chris Gibson and John Street, Jonesboro; Alderman James Moore, Magnolia; Clerk/Treasurer Joshua Clausen and Alderman Preston Lewis, Maumelle; Mayor David Osmon, Mountain Home; City Clerk/Collector Diane Whitbey, Aldermen Charlie Hight, Debbi Ross and Beth White, North Little Rock; Alderman Steven Mays, Pine Bluff; Mayor Greg Hines, **Rogers**; Alderman Dale English, **Searcy**; Alderman Marina Brooks, Charlie Harmon and Ken Keplinger, Sherwood; Mayor John Mark Turner, Siloam Springs; City Director Laney Harris, Texarkana; Clerk/Treasurer Barbie Curtis, Van Buren

FIRST CLASS CITIES ADVISORY COUNCIL: Mayor Jimmy Williams, Marianna, Chair; City Director Bruce Farrar, Barling; Clerk/Treasurer Carol Westergren, Beebe; Mayor Tim McKinney, Berryville; Clerk/Treasurer Barbara Blackard, Clarksville; Mayor Dewayne Phelan, Corning; Aldermen C.T. Foster, David Harbour and Candace Jeffress, Crossett; Clerk/Treasurer Donna Jones, De Queen; Alderman Gwen Stephenson, Dermott; Mayor Ralph Relyea, Dewitt; Aldermen T.C. Pickett and Ross Martin, Dumas; Mayor Bruce Ledford, Elkins; Mayor Jon Milligan, Lake City; City Clerk Kayla Pitts and Alderman Brenda Green, Lake Village; Mayor Doyle Fowler, McCrory; Mayor Jack May, McGehee; Alderman Faye Futch, Parkin; Alderman Betty Cook, Sheridan; Mayor Marianne Maynard, Stuttgart; Clerk/Treasurer Pam Cawthon, Tuckerman; Mayor Bob Stacy, Wynne

SECOND CLASS CITIES ADVISORY COUNCIL: Mayor Paul Wellenberger, Fairfield Bay, Chair; Mayor Michelle Hobbs, Alexander; Mayor Darrell Kirby and Alderman Larry Hall, Bay; Mayor Kenneth Jones, Brookland; Recorder/Treasurer Stacy Stanford and Water Superintendent Stephen Hicks, Calico Rock; Mayor Barry Riley, Caraway; Mayor Bobby Box, Sr., Chidester; Mayor Charles Linam, Decatur; Alderman John Foster, Fairfield Bay; Mayor Jeff Braim, Gassville; Alderman Essie Cableton and Retha Spencer, Gould; Mayor Roy Stewart, Greers Ferry; Mayor Nina Thornton and Recorder/Treasurer Carolyn Groves, Hardy; Recorder/Treasurer Mary Ruth Wiles, Highland; Mayor Buddy Curry, Johnson; Mayor Charles Crain and Recorder/Treasurer

Arkansas Municipal League Officers

Mayor Mark Stodola, Little Rock	President
Mayor Rick Elumbaugh, Batesvill	
Mayor James Sanders, Blythevill	e Vice President, District 1
Mayor David Morris, Searcy	Vice President, District 2
Mayor Bill Eaton, Russellville	Vice President, District 3
Mayor Billy Ray McKelvy, De Que	een Vice President, District 4
Don A. Zimmerman	Executive Director

Leann Huntley, **Kingsland**; Alderman Joe Gies, **Lakeview**; Mayor Jerry Boen, **Lamar**; Mayor Cindy Roberts and Recorder/Treasurer Bobby Brown, **McDougal**; Mayor Robert Sullivan, **McRae**; Mayor Gary Baxter, **Mulberry**; Mayor Jim Reeves and Alderman Don Sappington, **Norfork**; Alderman Michael Barnett, **Rison**; Alderman Sue Skipper, **Shannon Hills**; Mayor Bobby Neal and Recorder/ Treasurer Carolyn Willett, **Smackover**; Recorder/Treasurer Rita Fite, **Sparkman**; Mayor Dwayne Snyder, **Star City**; Recorder/ Treasurer Jamie Cushman, **Stephens**; Alderman Allan Loring, **Wrightsville**

INCORPORATED TOWNS ADVISORY COUNCIL: Mayor Bobbie Bailey, Alpena, Chair; Mayor Lora Weatherford and Recorder/Treasurer Leila Skelton, Cushman; Mayor Michael Lester, Gum Springs; Recorder/Treasurer Birdia Thompson, Jennette; Mayor Danny Gifford, O'Kean; Alderman Janelle Riddle, St. Paul; Mayor Theodore Brown, Jr., Twin Groves

PUBLIC SAFETY ADVISORY COUNCIL: Mayor Lioneld Jordan, Fayetteville, Chair; Alderman James Wozniak, Bella Vista; Mayor Bruce Powell, Bull Shoals; Alderman Kevin Davis, Cabot; Fire Chief Bill Johnson and Police Chief Tim Mayfield, Gassville; Mayor Byron Warren, Gravette; Mayor Buddy Blue, Little Flock; Police Captain Alice Fulk, Little Rock; Alderman Ronnie Breland, Lowell; Fire Chief Kevin Lang, Paragould; City Director Brad Burns, Siloam Springs; Alderman Charles Gastineau, Ward

ECONOMIC DEVELOPMENT ADVISORY COUNCIL: Mayor Harold Perrin, Jonesboro, Chair; Mayor C.T. Hollingshead and City Director Julian Jaeger, Arkadelphia; Chief of Staff Don Marr, Fayetteville; Alderman Steve Hollowell, Forrest City; Alderman John Grochowski, Horseshoe Bend; Mayor Larry Owens, Hughes; Alderman Evelyn Thomas, Lakeview; Alderman Steve Mosley, Maumelle; Alderman Sherry Holliman, Marion; Assistant to Mayor Becky Horton, Mena; Alderman Jeff Taylor, Walnut Ridge; Alderman Juanita Pruitt, Wynne

MUNICIPAL HEALTH BENEFIT FUND BOARD OF TRUSTEES: Clerk/Treasurer Mitri Greenhill, **Stuttgart**, District 1; Mayor Gary Fletcher, **Jacksonville**, District 2; Clerk/Treasurer Barbie Curtis, **Van Buren**, District 3; City Manager Jimmy Bolt, **Arkadelphia**, District 4; Mayor Dewayne Phelan, **Corning**, At-Large Member


MUNICIPAL LEAGUE WORKERS' COMPENSATION TRUST BOARD OF TRUSTEES: Mayor William Johnson, West Memphis, District 1; Mayor Jill Dabbs, Bryant, District 2; Clerk/Treasurer Sondra Smith, Fayetteville, District 3; Mayor Bryan Martin, Warren, District 4; City Attorney Howard Cain, Huntsville, At-Large Member and Group Manager

PENSION MANAGEMENT AND OPEB TRUSTS, BOARD OF TRUSTEES: Finance Director Karen Scott, North Little Rock, Chairman; Treasury Manager Scott Massanelli, Little Rock, Vice Chair; Finance Director Bill Wilson, Benton; Chief Financial Officer Rhonda Davis, Paragould Light Water and Cable; Finance Director Kara Bushkuhl, Fort Smith

Looking forward to your continued watch

his month marks the 40th anniversary of Don Zimmerman's becoming executive director of the Arkansas Municipal League, and so we take a moment to both acknowledge what he has helped the cities and towns of this state to accomplish and to focus anew on his vision as we continue to move forward together.

American scholar Warren Bennis has said, "Leadership is the capacity to translate vision into reality." Don has been that visionary leader for Arkansas municipalities, all the while maintaining a humble spirit. He is a source of motivation and calmness amid a sometimes contentious political environment, and his dry sense of humor helps keep us grounded. Above all he



October 2014 marks 40 years of Don Zimmerman's leadership of the Arkansas Municipal League as executive director, and his vision for Arkansas's cities and towns—that they be recognized as world class places to live—is as bold as ever.

listens to the people, and he is a lifeline of information for our municipal leaders, as well as the League staff.

As the son of a city attorney and League director Glenn Zimmerman, Don grew up amid League talk and city issues. He had worked with the League for about eight years when the executive committee in October 1974 named him the new executive director following his father's untimely death.

"I had three long-range goals in my thinking at that time," Don says. "They were: 1) Allow our elected officials to be paid adequately, 2) find a broad-based source of revenue for our municipalities, and 3) build a League operation capable of providing great assistance to our membership."

The January 1975 session of the Legislature provided a trial by fire of sorts, and his youth was a challenge at the outset, Don says. He had to prove to people that he was capable of doing the job even though he was younger than most of the local and state leaders he was dealing with.

"Forty years has taken care of that problem."

The 1975 session resulted in one of the first big victories for the League with the referral of proposed Constitutional Amendment 56 to eliminate the \$5,000 limit on municipal officials' salaries. The state's voters in November 1957 passed the amendment by a sizeable majority, and so one of Don's early goals for the League was realized.

"Amendment 56 has served the state well since that time," Don says. "Elected municipal office is now open to more citizens and those offices continue to attract very good candidates. My colleagues around the country often comment about the high caliber of Arkansas city officials. Often they are described as a 'cut above.""

In 1981, with municipal funding sources becoming scarce, Don and the League helped convince the Legislature to grant cities local sales tax authority. Gaining access to that broad-based source of revenue was a game changer, one that Don still considers among the most important League successes.

"It has enabled our municipalities to become the economic engines that drive our state's economy and has provided so many services to our population and to visitors in Arkansas."

Moving forward from those two momentous steps, Don continues to focus on providing the kinds of services to cities and towns that will help them grow and prosper. His third goal of providing great assistance to League members is a perpetual one. The League established its initial roster of service programs over about a six-year period from 1979-1985. The programs-the Municipal Legal Defense Program, the Municipal Health Benefit Fund, the Workers' Compensation Trust, and the Municipal Vehicle and Property Programs-have exceeded expectations, Don says, and excel at managing municipal risk. His goal moving forward is to keep these and other programs running smoothly and to prepare for the upcoming 2015 legislative session. He strives to maintain good relationships among our city, state, and federal leaders.

"The League has long been the envy of other organizations in that we have earned a great relationship with our state Legislature," Don says.

Leaders on the state and national level respect the League's legislative positions.

"Our proposals have stood the test of time and proven themselves to be in the best interest of all of Arkansas. To me, it's just a reflection of how good the collective wisdom of Arkansas's municipal officials is and has been for many years."

The Arkansas Legislature proved this point again, Don says, when in 2011 it granted all cities and towns broad "home rule" authority. Earlier this year the League appealed a case to the U.S. Supreme Court and won a far-reaching decision on police pursuit.

As we pause to note this milestone in Don's career, we also thank his wife, Jan, for sharing him with us. She is a source of strength and support, and she serves cities right along side Don. The very next day after their marriage in 1984, he took her to a National League of Cities convention in Indianapolis, for what she thought would be their honeymoon. The "honeymoon suite" turned out to be the "Arkansas hospitality suite," Don says.

"It was quite funny at the time, and not fatal to our marriage as this year we celebrate our 30th wedding anniversary on November 23. Ironically, Jan and I will be returning from NLC's Congress of Cities that very day."

When they have down time, Don and Jan love spending time at the cottage his grandfather built on



Don and Jan Zimmerman.

Lake Hamilton. He loves supporting the state's many college athletic teams, the Arkansas Travelers, and the horse races at Hot Springs.

"But my main hobby is being with our seven adorable grandchildren," Don says.

Under his continuing watch, Don hopes to keep improving the League's service programs.

"There is always a new challenge and room for improvement," he says.

His vision continues to be a bold one: to make our municipalities the most effective and most efficient in the world.

"I hope to see them universally recognized as 'world class' places to live, play, and work."

Arkansas has so much going for it, Don says, from its natural beauty to its wonderful citizens, that this goal is not out of reach.

"We are a state with a wonderful environment and natural areas. With more recognition, I hope to see us grow in an orderly manner while facilitating better jobs and higher incomes for our citizens. Our cost of living is low, so if we can get our incomes up to the national average, what a wonderful state and quality of life we will have."

The League has a big role to play in that progress, he says.

"The cumulative effect of Arkansas's municipal efforts is tremendous when all 500 are striving to be their best. I firmly believe that 'Great Cities Make a Great State."

Thank you, Don, for your leadership. We look forward to your continued watch.

League District 2 VP driven to serve hometown

By Andrew Morgan, League staff

ith local roots running as deep as his, it's no wonder Searcy Mayor David Morris, the League's 2014-2015 District 2 Vice President, is so driven to improve life in his hometown. Both sides of his family have White County roots going back six generations, in fact. And with the exception of just a few years, Morris has lived in Searcy all his life.

"That means a lot to me right there, that this is home," Morris says.

He attended college in Conway at SCA, the State College of Arkansas, now known as the University of Central Arkansas. His goal was to attend dental school. Arkansas didn't have any dental schools, and it was difficult to get accepted at an out-of-state institution. Morris was named an alternate, and, while waiting for the call to come, he agreed to work on a new juvenile court program for which White County had received a grant.

"The County Judge asked if I'd be interested in working with them during the interim, and I told him absolutely, but if I got a call to go to dental school I was going."

From there he went to work in the judge's office as a grants administrator when he showed an aptitude for grant writing and securing funds from federal and state sources for numerous local projects.

At the age of 28, he ran and was elected White County Judge. He can't claim the title of youngest county judge, he says. That would be Wilbur D. Mills, who was elected at 27.

After one two-year term in that office, he went to work as assistant administrator of the local hospital. While working there, he earned his Master's Degree in Healthcare Administration. He later also earned a Master's in Business Administration.

The healthcare field never really grew on him, he says.

"It just wasn't my cup of tea, and I longed to get back into public service and local government."

A job came open at the Association of Arkansas Counties, and Morris went to work there in October of 1988. He went on to serve at the AAC for 22 years, retiring as assistant director.

He and his wife, Gail, have been married since 2002, and together have seven children and 13 grandchildren.



As he points out on the map, the area just beyond the sports fields behind Mayor David Morris is where the city's new swimming pool will soon be built. The pool is just one part of a large eight-year plan of improvements all across the city made possible by a temporary one-cent sales tax approved by the voters.

His years with the Association of Arkansas Counties helped him forge relationships with people all across the state, including the League's District 1 Vice President, Mayor James Sanders of Blytheville, who was a former Mississippi County Sheriff. His friendship with Batesville Mayor Rick Elumbaugh, this year's League First Vice President, goes back 20 years, he says. They met on Greers Ferry Lake. They both have sons about the same age who were into water skiing.

"Rick actually taught my son how to barefoot water ski," Morris says.

Because of his former career at the AAC, Morris has had a relationship with League Executive Director Don Zimmerman for nearly 30 years, he says, along with several of the other members of the League staff. He's worked closely with them on many issues over the years.

"I feel right at home at any Municipal League function," he says. "I've probably been to 25 or 26 annual Conventions."

His experience at the AAC gave him a very broad perspective of the work local governments do across Arkansas. He became very familiar with the kinds of challenges cities face.

"That's one of the greatest assets I feel I brought with me after 22 years with the Association of Counties."

He worked with the League in those years on a City County Task Force that focused on common challenges and needs.

"We always said that we could set aside those few issues that we could not agree on because there was a whole multitude of issues out there that we could work together on," Morris says. "We could go to the Capitol with a united voice. We were a powerful voice."

After a sometimes contentious 2013 legislative session, the League, in prepping for the 2015 General Assembly, is working to revive the City County Task Force.

"That's one of my goals while I'm in this office of vice president, is to help promote that," Morris says.

The diplomatic spirit of bringing folks back together is also what inspired Morris to run for mayor in his hometown.

"My campaign theme four years ago was 'Together Moving Searcy Forward,' and that's my Benjamin Black was mayor of Searcy from 1886-1894. campaign theme for reelection."

Probably the most exciting step forward for Searcy is the city's eight-year plan, based on a voter-approved, temporary one-cent sales tax that will improve a variety of city services and contribute several major capital improvements over the next several years. The city estimates the sales tax will bring in \$51.2 million over its eight-year span, Morris says.

The plan's list of improvements is based on strong community input, he says. Nearly 42 percent of the improvement pie will go toward street and drainage improvements. Twenty-nine percent will improve police and fire protection, and will replace or repair the city's aging sanitation vehicle fleet. Workforce development, parks and recreation additions, emergency funds, and other capital improvements round out the list.



Morris recalls playing hide-and-seek as a child behind the historic Benjamin Black House, which was donated to the city in 2009 and now houses an art museum.

Mayor Morris is especially excited about building the city's new swimming pool. Searcy will buy about 17 acres between the existing sports complex and Main Street, which is the city's main artery and connects to Highway 67. That land is where the new municipal pool and related facilities will go, replacing the now closed 1960s-era pool the city long ago outgrew. The land purchase and pool will also give the park an entrance on Main Street.

Morris feels very blessed that the citizens got behind the plan for improving their hometown.

"I've tried to make the statement that this is not just for us, the grey-headed folks sitting here in this room. It's for our children and our grandchildren. I just want to leave the town a better place for our children and grandchildren, and I've got a vested interest because I've got grandchildren living here."



Searcy's new airport terminal, which opened in 2013, is a great economic engine for the city, Morris says, and a great example of a public-private partnership.

Batesville's White River Water Carnival celebrates 71 years

By Sherman Banks



Runners hit the trail at dusk wearing all sorts of glow-in-the-dark items for the Afterglow 5K, just one of many fun events during the 71st White River Water Carnival in Batesville this year.

he White River Water Carnival in Batesville, which just celebrated its 71st year, is considered to be Arkansas's longest running annual water event. The carnival features crafts, food, a talent contest, entertainment, sporting events, a car and bike show, and more. Highlights of the event include a parade and the unique Afterglow 5K, which is run at night.

The Batesville Area Chamber of Commerce and numerous local sponsors help make the White River Water Carnival a success each year. Crystal Johnson, president and CEO of the Batesville Area Chamber of Commerce and primary sponsor said, "Each year the carnival keeps getting better and better."

The 2014 carnival kicked off on Friday, Sept.12 with the White River Carnival Classic, Saturday, Sept. 13 was a fun-filled day of family events.

"The White River Water Carnival was originally planned as a drawing card for Batesville," Johnson said, "and now in its 71st year it continues to draw thousands of visitors to the beautiful banks of the White River."

The ultimate mission of the carnival is to promote free family fun in the Batesville community, she said.


This year the organizers brought back the White River Drag Boat Races, a fun event that puts a spin on the old tradition of boat racing at the carnival. This year also featured the Bone Collector Hot Wing Eating Contest, which, besides being messy, delicious fun, also served to highlight the major poultry industry employers in the Batesville area.

The Afterglow 5K is in its second year and promotes active and healthy lifestyles for residents. The race drew more than 1,300 runners and walkers. The hilly course contained black-light zones, loud music, and glowing surprises along the way. In addition to the usual awards for fastest times, awards were given out for the best lit costume and the best glowing costumed group.

In addition to being great fun, the White River Water Carnival is an economic booster for Batesville. The impact in 2013 was more than \$300,000, Johnson said. She expects it to be even higher this year when the numbers come in.



Contact Sherman Banks at 501-374-8493, email sbanks@aristotle.net, or write to P.O. Box 165920, Little Rock, AR 72216.



CenterPoint[®] Fund Accounting and Payroll Software

www.csasoftwaresolutions.com · 800.264.4465

Utility Service Group

utilityservice.com

Present an accurate, clear budget with your application

By Chad Gallagher

ompetition for grant funds is stiff, but fantastic grants designed to help you achieve your community development goals are still available and within reach. You can't fully control whether or not your application requesting funds will be successful, but if you properly identify your need, propose a solid solution that is supported by reliable data, and present an accurate budget then you are off to a good start.

An application's budget, in many ways, tells of your project priorities more than your narrative does. Ultimately, every grant application is about money and your budget matters. Here are a few tips to improve your grant application budget:

- Clearly follow all budget guidelines. Pay close attention to what the grant calls allowable or non-allowable expenses and write your budget accordingly. In addition, note any budget hints the guidelines offer that suggest what the grant normally does or does not fund. This may seem like an unnecessary tip but you'd be surprised how many grants are disqualified because they simply didn't follow budget guidelines. If the guidelines only allow 40 percent for personnel and you write in 50 percent, your application will be dead on arrival.
- 2. Review budgets of previously successful applications and emulate what you learn. This is such an important step. Don't reinvent the wheel.
- 3. Clearly link the budget to the proposal's goals and objectives. Every piece of the budget must be clearly aligned with producing the proposed outcomes. The purpose of the budget is to fund your implementation plan. Kill anything that doesn't clearly fit. If it isn't easy to explain it may not belong. You never want the evaluator trying to figure out how an expense line item in your budget ties to the program. It should be very clear.
- 4. Review each section of the implementation plan and be sure the budget addresses them all. If some other partner is going to be paying for a component of the grant left out of your budget be sure that's clearly outlined in the narrative.
- 5. Be reasonable in scope—\$10,000 will not eliminate world hunger. Be sure that your budget can achieve what you propose to do.
- 6. Include expenditure timeframes.
- 7. Be sensitive to cost-benefit ratio. It is important that your justification links all budget expenditures to true benefit for the proposal.
- 8. Avoid including normal operating expenses. Grant reviewers are sensitive to inserting budget items that are

not necessary for the program but appear to be normal organizational expenses that are not truly related to the grant application.

- 9. Do not have a "miscellaneous" line item. Stop arguing! Just don't have one. No "other" line item either!
- If allowable be thoughtful on equipment expenses. These expenses are closely reviewed. Be certain that any request for equipment, furniture, or fixtures is truly necessary and is related to the program.
- 11. Explain how vendors and contractors will be selected if the budget calls for contractual expenses.
- 12. Don't guess costs. Take the time and effort necessary to research and develop budget numbers that are as close to exact as possible.
- 13. Use actual costs to compute fringe benefits for personnel.
- 14. Use industry norms to determine personnel salaries and stay under the allowable personnel cost and be sensitive to salaries and wages in the proposal's geographical area.
- 15. Double-check all of your figures. You are unlikely to convince a funding agency or organization to hand over funds if your budget is full of errors. Check that math.
- 16. Don't be greedy. Keep the budget clean, fair and justifiable. If reviewers think you are padding it too much then you will lose their trust and your credibility. Use your budget justification page to simply answer

each question that would arise from reading through the budget. If the budget calls for a laptop, explain why. If it has personnel costs, explain why personnel are needed, how you will make your selection, the type of candidate you are looking for, and main responsibilities. The key is for the budget justification form to eliminate lingering questions or unknowns after reviewing the budget itself.

The budget is important and you cannot afford to botch it up. Let us review your next budget for a grant application and give you our tips and guidance. Call on our team anytime to help you with your latest grant or other community and economic development challenges. Sometimes an extra set of eyes can make a big difference.



Chad Gallagher is principal of Legacy Consulting and a former mayor of De Queen. Contact him in De Queen at 870-642-8937, 501-246-8842 in Little Rock, or email chad.gallagher@legacyincorporated.com.

NESC site offers resources for septic system maintenance, other rural water issues

he National Environmental Services Center's Water We Drink website, www.nesc.wvu.edu/waterwedrink/articles.cfm, offers free, reprintable articles about septic systems and a variety of rural and small community water issues. The new article on the topic of septic system maintenance is now online and available for printing in your organization's magazine or newsletter, or posting to your website. The article features information about the Environmental Protection Agency's current SepticSmart Week, a nationwide effort to raise awareness about septic system care and maintenance.

The article "Maintaining Septic Systems Can Help Community Residents Save Money and Protect Local Waters and Public Health" also describes resources and strategies local officials can use to educate community members this week and year-round about caring for and maintaining their septic systems. We invite and encourage you to disseminate the article and information about SepticSmart Week to your constituents.

The Water We Drink's free articles are available for you to reprint, disseminate to members, use in training sessions, outreach activities, and on your website. The articles are written especially for those who oversee local water and wastewater services and offer information about maintaining safe, sustainable, and secure water supplies in small and rural communities.

The Water We Drink is a project of the National Environmental Services Center (NESC) and is funded by the U.S. Department of Agriculture.



Make it your business to fight the flu

By Dr. Joe Thompson, Surgeon General for the State of Arkansas

It is a serious contagious disease that can lead to hospitalization and sometimes death. Seventy-six Arkansans died from flu during the 2013-2014 flu season. Two were pregnant women. About two-thirds of flu-related deaths were among younger Arkansas adults between the ages of 25-64. The other third were aged 65 or older. This tracks closely with immunization trends in Arkansas.

As the first and most important step in protecting against the flu, the Centers for Disease Control and Prevention (CDC) recommend a yearly flu vaccine for everyone six months of age and older.

Yet in Arkansas, CDC estimates indicate

that only 38 percent of adults between the ages of 18 to 64 years, and 67 percent of those at or older than 65 years of age had received their annual flu shot during the 2013-14 flu season.

The American College of Obstetricians and Gynecologists note that pregnant women are particularly vulnerable to influenza, and influenza vaccination is an essential element of preconception, prenatal, and postpartum care. Although gradually increasing each year, nationally an estimated 52 percent of pregnant women said they had received flu vaccine before or during pregnancy in the 2013-14 flu season, leaving nearly half unprotected.

Although most people who get the flu will recover in a week or two, some are more likely to develop complications such as pneumonia, bronchitis, ear infections, and sinus infections. Those at high risk of developing these and other complications include children younger than five years old, pregnant women, and adults age 65 years or older. During pregnancy, changes in the immune system, heart, and lungs make pregnant women more prone to severe illness from flu as well as hospitalizations and even death. Pregnant women who contract flu also have a greater chance of premature labor and delivery. Having the flu is costly to the individual and to employers. Annual influenza epidemics in the United States result in \$10.4 billion in direct medical costs, and \$16.3 billion in projected lost earnings due to illness and loss of life. Employees with an influenza illness average nearly four days absence from work, while those present at work with flu symptoms are less productive for about a third of the working day.

With so much at stake, it is in the best interest of businesses and municipalities to help employees and their families get an annual flu shot. The Arkansas Department of Health will provide flu shot clinics throughout the state to make it convenient for

it convenient for people to get vaccinated, even if they don't have health insurance. In addition, most health

plans cover the cost of flu shots either at a physician's office or at a pharmacy. There is an easy to use website, HealthMap Vaccine Finder at flushot.healthmap.org where you can find locations where flu shots will be provided. With this information in hand, create posters, flyers, and/or newsletters, and use electronic communication tools to recommend that all employees and their families get vaccinated and to let them know where they can go to get a flu shot. If necessary, be flexible with time off for employees who need it to get their vaccination.

Flu activity usually begins to increase in October and occurs through March. It takes up to two weeks for the vaccine to work, so now is the time to get a flu shot. Making sure you and your employees get vaccinated against the flu will help save lives.

Joe Thompson, MD, MPH, is Surgeon General for the State of Arkansas, Director of the Arkansas Center for Health Improvement, a pediatrician and professor at the University of Arkansas for Medical Sciences. For more information, contact the Arkansas Department of Health Immunization Section, 501-661-2169, or email immunization.section@arkansas.gov.

Fact Sheets on 2014 Ballot Issues Now Available

ew ethics rules for state elected officials, statewide alcohol sales and a raised minimum wage are among the five issues voters will be asked to decide upon when they go to the polls on Nov. 4.



To help voters understand the complexity of the issues and the arguments on

both sides, the Public Policy Center of the University of Arkansas System Division of Agriculture has developed easy to understand fact sheets on each ballot item.

The fact sheets, available for download or through the local county extension office, are edited by a coalition of experts to ensure they are neutral presentations of the ballot issues. Drafts of the fact sheet are made available to proponents and opponents for comment and review before they are printed, as part of a vetting process to ensure the information is an unbiased representation of the issue and the arguments by proponents and opponents.

- Issue No. 1 An amendment empowering the General Assembly to provide for legislative committee review and approval of state agencies' administrative rules and Distribution.
- Issue No. 2 An amendment allowing more time to gather signatures on a state-wide initiative or referendum petition only if the petition as originally filed contained at least 75 percent of the valid signatures required.
- Issue No. 3 -An amendment regulating contributions to candidates for state or local office, barring gifts from lobbyists to certain state officials, providing for setting salaries of certain state officials, and setting term limits for members of the general assembly.
- Issue No. 4 The Arkansas Alcoholic Beverage Amendment.
- Issue No. 5 An Act to Increase the Arkansas Minimum Wage.

As of Oct. 1, Issues No. 3, 4 and 5 are facing court challenges. Hard copies of the fact sheets will be available at county extension offices in the next two weeks. Now available for download are these issues with their popular names at http://uaex.edu/business-communities/voter-education/state-ballot-issues.aspx.





H

S

C

ш 2

2015 Winter Conference

Marriott Hotel/Statehouse Convention Center January 14-16, 2015

Registration and payment must be received in League office by Monday, Dec. 29, 2014, to qualify for advance registration.

_	Advance registration for municipal officials \$150
2	Advance registration for municipal officials
0	Spouse/guest registration
	Child registration
	Other registrants
4	 Registration will be processed ONLY with accompanying payment in full.
2	Make checks payable to the Arkansas Municipal League.

- Registration will be processed ONLY with accompanying payment in full. Make checks payable to the Arkansas Municipal League.
- Registration includes meals, activities and a copy of Handbook for Arkansas Municipal Officials, 2013-2014 edition.
- No daily registration is available.
- Registration must come through the League office. No telephone registrations will be accepted.
- No refunds after Dec. 29, 2014.
- Cancellation letters must be postmarked by Dec. 29, 2014.
- Mariott guests: In order to avoid a cancellation penalty of one night's room and tax, reservations must be cancelled at least seven (7) days prior to arrival.

Hotel Room Rates

Marion Hotel (headquarters hotel) formerly the Pea Single/Double	abody Hotel Check-in3 p.m.
Capital Hotel Single/Double\$170	Check-in3 p.m.
Doubletree Hotel Single/Double\$136	Check-in3 p.m.
Wyndham Hotel Single/Double\$104	Check-in3 p.m.

• Cut-off date for hotel reservations is Dec. 29, 2014. • Rooms in Little Rock are subject to an 13-15 percent tax, depending on hotel choice. • Rooms will be held until 6 p.m. and then released unless guaranteed by credit card. • Contact the hotel directly to make changes or cancellations in hotel accommodations. • Hotel confirmation number will come directly from the hotel. • Please check on cancellation policy for your hotel.

Register online at www.arml.org and pay by credit card or complete the steps below and mail with payment.

Step 1: Attendee	Information		am a nev	wly elected o	fficial.
Name:					
Title:		City of:			
Address:					
	Attendee only email (<mark>required)</mark> cc email			
City:	State:Zip	:Telephone:			
Guests will	attend: 🗌 Yes 🗌 No				
		Name:			
Step 2: Payment I • WHAT IS YOUR TOTAL? Advance Registration \$150	 (see opposite page for Regular Registration \$175 		□ Child □ <u>\$75</u>	Other Registrants <u>\$200</u>	Total \$
• How ARE YOU PAYING?	Arkansas Mun 2015 Winter C P.O. Box 38	Conference			
Credit Card Complete ir Credit Card: Visa Mast					
Card Number:	·	— Ехр	. Date: /2	20	
Card Holder Name (as it ap	opears on card):				
Billing address (as it appear	s on statement):				
City:	State:Zip	:Telephone:			
E-mail address (required f	or credit card payn	1ent)			
Step 3: Hotel Res To obtain hotel reservation that you are with the Arka	ns, registered delegates m	nust directly contact part		listed below. Please n	nention
Martiat Hotel	Reservations	877-759-6290			
Capital Hotel	Reservations	877-637-0037 or	501-374-747	74	
Doubletree Hotel	Reservations	800-222-8733 or	501-372-437	7]	
Wyndham Hotel	Reservations	866-657-4458 or	501-371-900)0	

New prescription for emerging water quality issues

By Byron Hicks, PE

ecades of improper disposal of pharmaceutical and personal care products has resulted in a growing list of emerging contaminants threatening our environment and human health. Research is now showing that many existing water treatment regulations and wastewater treatment facilities are not equipped to remove some emerging contaminants from waterways.

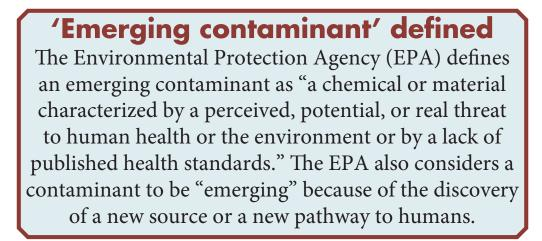
A report by the International Joint Commission, a consortium of officials from the United States and Canada who study the Great Lakes, states that treatment plants remove only about half of the prescription drugs and other newly emerging contaminants in sewage. Their conclusion is that better water treatment is needed across the country. The long history of improper disposal of pharmaceuticals in the U.S.—largely due to the mistaken belief that wastewater treatment facilities are equipped to remove these chemicals—has continued to increase the likelihood of negative effects on the environment and on human health.

How do pharmaceutical chemicals get into our waterways? Pharmaceutical waste—which includes prescription medications, over the counter drugs, and other personal care products—are usually dumped into a sink or toilet, which then exposes them to our environment and waste streams. If these drugs are not biodegraded or eliminated during sewage treatment, they have the potential to eventually reach drinking water. Another way pharmaceuticals are introduced to our waste streams is through our bodies. Small amounts of some medications do not fully metabolize when ingested and enter the wastewater stream this way. Even disposing of pharmaceuticals in the trash can result in the chemicals "leaching" into groundwater through landfill leachate.

In fact, most sewage and water treatment facilities do not take pharmaceutical contaminants into consideration, so these wastes are left untreated to enter our surface, ground, and drinking water. Although this issue is nothing new and attempts to regulate disposal of health care waste began over 40 years ago, regulating disposal and developments in contaminant removal in the water/ wastewater treatment process have been limited largely to industrial production. Minimal mitigation efforts have been made at the personal/patient use level.

Not all chemicals found in wastewater effluent will be found in drinking water. But some studies have found some prescription drugs in drinking water at varying levels. A federal study of 74 waterways used for drinking water in 25 states found 53 had traces of one or more pharmaceuticals. Our research found no federal regulations of pharmaceuticals in waste or drinking water; therefore, these chemicals and the impact they could have on humans and the environment remain unclear. Twelve pharmaceuticals, however, are currently on the EPA's list of chemicals under consideration for drinking water standards.

Although most wastewater plants are not currently designed to handle these types of chemicals, technologies



exist that are effective at removing pharmaceuticals and other new chemicals—emerging contaminants—but these technologies can be expensive, especially for municipalities that are under tight budgets and doing what they can just to meet current requirements. Treatment facilities will most likely be required to address emerging contaminants in the future, as regulations are modified or added to mitigate health and environmental hazards as they are identified. Until that time when water and wastewater treatment facilities are upgraded to remove pharmaceutical chemicals, there are things that can be done to help reduce the amount entering our waterways right now.

One alternative for disposing of prescription medications is offered currently by the Drug Enforcement Administration and many local law enforcement agencies. It's the Prescription Drug Take Back Initiative. This program attempts to provide safe, convenient, and responsible options for prescription drug disposal, while also educating the public about the potential for abuse of medications, and prevents these medications from ending up in landfills or waterways.

You can find out more about the Prescription Drug Take Back options in Arkansas from your local law enforcement agency or at www.artakeback.org.



Byron Hicks, PE is Chairman/CEO of McClelland Consulting Engineers, Inc., in Little Rock. Contact Byron at 501-371-0272 or email bhicks@mcclelland-engrs.com.

Are Your Bad Debt Accounts Adding Up?

Having No Success With Collection Agencies...

Turn Those Bad Debts Into Deposits By Joining The Water Utility DataBase System



A network of Municipalities and Rural Water/ Sewer systems across the state, through legislation have joined forces through our database system to track and collect their otherwise uncollectable bad debts.


Won't You Join Them By Joining WUDB Today...

For more information contact an ARWA representative, contact us at 800-264-0303 or go to www.wudb.com

Missed us?

You can download last month's issue or older issues of *City & Town* that

you might have missed. Help us keep you up to date and informed.



www.arml.org www.arml.org/publications_city_town.html

Fee not subject to challenge as illegal exaction

Opinion: 2014-069

Requestor: Hammer, Kim—State Representative A city enacted an ordinance that exacted a \$10 maintenance fee to be charged on every water account in the City. The funds are to be used solely to maintain the sewer plant and sewer pumps. (Q1) Did the city council have the authority to establish the fee via ordinance, or should it have been voted on in an election of the voters? (Q2) Could this fee be considered an illegal exaction under Arkansas law? If so, is the city obligated to repay the fee to its citizens? If so, is there a statute of limitations of how far back it would have to be repaid? **RESPONSE**: If the \$10 maintenance fee truly is a "fee" (instead of a tax), then the city had the authority to impose it via an ordinance. In that case, the fee could not be considered an "illegal exaction," because a threshold criterion for an illegal-exaction analysis is that the imposition be a tax. Thus, the answer to your questions turns on whether the imposition truly is a fee. Though, for the reasons explained in the opinion, I cannot be definitive, it seems from the limited information provided to me that the maintenance fee is most likely a fee (not a tax). Therefore, in response to your first question, the city in all likelihood had the authority to impose the fee via an ordinance. Consequently, in response to your second question, the fee is not subject to challenge as an illegal exaction.

For full Attorney General opinions online, go to www.arkansasag.gov/opinions.

Fayetteville video wins local Emmy

wo employees in the Fayetteville Media Services Division won a regional Emmy Award for their work on a public service announcement promoting municipal recycling, the city has reported. Fritz Gisler, Media Services director, and Douglas Bankston, video production specialist, received top honors in the "Community/Public Service" category at the Mid-America Emmy Gala, held Sept. 27 in Kansas City, Mo. Their 30-second video shows how plastic bottles can be recycled and turned into playground equipment.

"We are beyond proud," Mayor Lioneld Jordan said. "The awarding of an Emmy is a national honor and it reflects the amount of hard work and dedication this staff shows on a daily basis. They deserve our recognition for their commitment to informing the public of the services and programming that the city offers."

Fayetteville's Recycle Something campaign is a project of the Recycling and Trash Collection Division. The Recycling and Trash Collection Division received an appropriation from the Fayetteville City Council to promote recycling in Fayetteville. Brian Pugh, Fayetteville's waste reduction coordinator, asked Gisler and his staff to help design, develop, and execute a full media campaign for the effort. To date, the Recycle Something Campaign has garnered nine international and national awards and is now an Emmy award winner.



Fayetteville's Fritz Gisler and Douglas Bankston.

League hosts TIM training session



he Arkansas Municipal League recognizes that one of the most hazardous work assignments any employee can perform is working in and around the traffic. Consequently, the League collaborated with the U.S. Department of Transportation's Federal Highway Administration to bring Arkansas city and towns an excellent training opportunity. On Sept. 16-17 the League hosted the National Traffic Incident Management (TIM) Responder Training Program. This program is open to a wide range of employees who work on our municipal streets. The program featured skilled facilitators, real-life learning videos, and a complete manual of best practices to keep employees safe.

The National TIM Responder Training Program was developed by responders for responders, and was designed to establish the foundation for and promote consistent training of all responders to achieve the three objectives of the TIM National Unified Goal (NUG):

- Responder Safety
- Safe, Quick Clearance
- Prompt, Reliable, Interoperable Communications

The Train-the-Trainer (TtT) course is intended to provide participants (i.e., trainers) the knowledge and materials necessary for them to conduct TIM training for TIM responders in their area or state. The TtT is a 1½-day course that covers 11 hours of material, including classroom training as well as hands-on and outdoor activities. Once trainers have completed the TtT course, they will have the flexibility to train others as appropriate using either the full version of the training or through use of a condensed four-hour version of the training.

To learn more about local TIM initiatives, contact Joe Heflin at 501-324-6443, or email joseph.hephlin@dot.gov.

Bentonville hosts inaugural mountain bike fest

By Layne Moore



A cyclist navigates the trail during Bentonville's inaugural Slaughter Pen Jam Mountain Bike Festival.

entonville Parks and Recreation and the Bentonville Convention and Visitors Bureau presented the city's inaugural Slaughter Pen Jam Mountain Bike Festival Sept. 5-7. The three-day event featured races, music, food, and vendors.

The goal was for the weekend to serve as a celebration of fitness, trails, and mountain biking in Bentonville. The action kicked off the Thursday before the event with U.S. National Trial Champion Mike Steidly and Hungarian National Champion Adrian Lengyel putting on a show for over 1,200 local students. On Friday, the fun continued as the two trial riders along with the BMX Stunt Show Real Encounter were showcased at the First Friday event on the downtown square, where they displayed an exciting show of jumps and tricks.

Despite rainy conditions Saturday morning, over 150 runners kicked off the festival with a 10K trail race at the Slaughter Pen Mountain Bike Park. All runners received a finisher's medal and free breakfast after they completed the race.

Throughout the day, festival goers hung out at "The Village at Slaughter Pen," where they had the chance to go on guided rides, check out a variety of vendors, challenge their friends to a drag race, cheer on the kids race, and much more.

The fun continued Sunday morning, as weather conditions were perfect for mountain bikers to line up for the Arkansas Bike Championship Series Cross Country Races. With 285 racers, the Slaughter Pen Jam Mountain Bike Festival was the largest race in the state for 2014. With miles of soft and hard surface trails, Bentonville continues to be a destination for mountain bikers and runners alike.

Layne Moore is Recreation Specialist with Bentonville Parks and Recreation. Contact Layne at 479-464-7275, or email Imoore@bentonvillear.com.

POSTAL SERVICE	2. Put	blication N	lamber			3. Filing Syste ,	
City + Town	031-620					10/4/14	
4. Issue Frequency	5. Nu	mber of Isr	sues F	NUCLESTING	Annually	6. Annual Subscription Price	
monthy		1	12			\$20	
7. Complete Mailing Address of Known Ottice of Publication (Not prin P. O. B * X 38 North Little Poch AR 72/15		r, county; s	date, i	ind ZIP+	18)	Andree Morg G1-374-3484	
Arbansas Municipal Lengan TO Box 38, North CHU, Bilde, AR In these and complete harding address Dan Zimmen and complete making address Dan Zimmen and complete making address Entry (None and complete making address) Entry (Sale (United and complete making address) Stargeng (Sale (United and complete making address)	- 72115- , and Managing I	Edillor (Do		ave blari	¢		
10. Owner (Do not heave blank. If the publication is extend by a corp- names and addresses of all elocitoxities owning or holding the numes and addressed of the induction owners. If owned by a pa- cesh induction owner. If the publication is published by a more full Name.	voent or more of stnership or othe off organization, Com	the total a er unincorp give its na spiete Mai	incun orates ine ar fing A	t of stock f firm, git id addrei	e its name	ted by a corporation, give the	
names and addresses of all stockholders owning or holding T per names and addresses of the individual owners. If owned by a pa each individual owner. If the publication is published by a nonpro	vicent or more of strenship or othe off organization,	the total a er unincorp give its na spiete Mai	incun orates ine ar fing A	t of stock f firm, giv id addres ddress 3 8	if not our e its name is.)	ted by a corporation, give the	
name and addresses of all individual name of a distribution of the product address of a product and the second address of a product add	recett or moce of attraction of the statement of the organization, for any statement of the	ine total a r unincorp give its na uplete Mail). Bo v H L	incum ionatesi ing A ting A ting A ting A	for stock from, gived address address address address address address for each for a	Moreau e its neme its) k AR	nd by a corporation, give the and address as unit as those of - 72115-0038	
anne ach dobesse o' al localador a vering o holling I pr anne ach dobesse o' la localador anne. I bened ty pa ever indeviai over. I be publicator is publiked by a norgen I la lane Ar Ransson Municipal Lengue	Correct or more of a schemarking or other adheranity or other off organization, Correct R C	ine total a r unincorp give its na uplete Mail). Bo v H L	nt or N	fore of T	Moreau e its neme its) k AR	nd by a corporation, give the and address as unit as those of - 72115-0038	
name and determs of all holobatic average of the oblight of the memory and determines of the indebatic and the second of the each indebation over. It is published by a range of the second of the second of the second of the Arkanss Munice part Lengue 11. Known Boschelters, Morgagees, and Other Beauty Holders Other Boschelters, Morgagees, and Other Beauty Holders Other Boschelters, Morgagees, and Other Beauty Holders Other Boschelters, Morgagees, and Other Beauty Holders (Correct or more of a schemarking or other adheranity or other off organization, Correct R C	ine total a rrunincorp give its ra applete Mai). 30 v H L v H L	nt or N	f of stock f firm, git of ackferes d ackferes 3 % Post Post form of T laddress	Moreau e its neme its) k AR	nd by a corporation, give the and address as unit as those of - 72115-0038	
name and determs of all holobatic average of the oblight of the memory and determines of the indebatic and the second of the each indebation over. It is published by a range of the second of the second of the second of the Arkanss Munice part Lengue 11. Known Boschelters, Morgagees, and Other Beauty Holders Other Boschelters, Morgagees, and Other Beauty Holders Other Boschelters, Morgagees, and Other Beauty Holders Other Boschelters, Morgagees, and Other Beauty Holders (Correct or more of a schemarking or other adheranity or other off organization, Correct R C	ine total a rrunincorp give its ra applete Mai). 30 v H L v H L	nt or N	f of stock f firm, git of ackferes d ackferes 3 % Post Post form of T laddress	of not care e its name (5) k AR	nd by a corporation, give the and address as unit as those of - 72115-0038	

 Electronic Copy Circulation 	NA	-	Average No. Copies Each Issue During Preceding 12 Months	No. Copies of Single Issue Published Nearest to Filing Date
a. Paid Electronic Copies		•		
b. Total Paid Print Copies (Line 15c) + Paid Electr	ronic Copies (Line 18a)	•		
c. Total Print Distribution (Line 158) + Paid Electron				
d. Percent Paid (Both Print & Electronic Copies) (1	16b divided by 16c × 100)	•		
I certify that 50% of all my distributed copies	s (electronic and print) are paid abo	rve a nomina	d price.	
7. Publication of Statement of Ownership				
If the publication is a general publication, public	cation of this statement is required. Wi	I be printed	Dublice	tion not required.
	vis publication.		10.0	
8. Signature and Title of Editor, Publisher, Business I	Manager, or Owner		Def	. / /
andm	/ editor		<u></u>	0/6/14
certify that all information furnished on this form is true who omits material or information requested on the f industing civil penalties).				
r who omits material or information requested on the f				
r who omits material or information requested on the f				
r who omits material or information requested on the f				
r who omits material or information requested on the f				
r who omits material or information requested on the f				
r who omits material or information requested on the f				
r who omits material or information requested on the f				
r who omits material or information requested on the f				

	m	+ Town		Sept. 2014	Altion Data Below
Local S	t		holders,	Average No. Copies Each Issue During Preceding 12 Months	No. Copies of Single Issue Published Nearest to Filing Dat
a. Total Numb	er of	Copies (Net press run)		4755	6757
10000	(1)	Mailed Outside-County Paid Subscriptions Stated on PS distribution above nominal rate, advertiser's proof copies	Form 3541 (Include paid , and exchange copies)	6225	6222
b. Paid Circutation (By Mail and	(2)	Malled In-County Paid Subscriptions Stated on PS Form distribution above nominal rate, advertiser's proof copies	3541 (Include paid , and exchange copies)	380	385
	(3)	Paid Distribution Outside the Mails Including Sales Three Street Vendors, Counter Sales, and Other Paid Distribution	N/A	NA	
	(4)	Paid Distribution by Other Classes of Mail Through the (e.g., First-Class Mail®)	USPS	N/A	N/A
	Natrit	ution (Sum of 15b (1), (2), (3), and (4))	4	6405	6407
d. Free or Nominal Rate	(1)	Free or Nominal Rate Outside-County Cepies included	on PS Form 3541	NA	NA
Distribution (By Mail	(2)	Free or Nominal Rate In-County Copies Included on Pt	3 Form 3541	N/A	NA
and Outside the Mail)	(3)	Free or Nominal Rate Copies Mailed at Other Classes (e.g., First-Class Mail)	Through the USPS	NA	NA
	(4)	Free or Nominal Rate Distribution Outside the Mail (Ce	iniers or other means)	d/A	x/4
e. Total Free o	r No	ninal Rate Distribution (Sum of 15d (1), (2), (3) and (4))		NA	N/4
f. Total Distrib	ution	(Sum of 16c and 15e)	•	6405	6607
g. Coples not	Distri	buted (See Instructions to Publishers #4 (page #3))	•	150	150
h. Total (Sum	of 15	f end g)		6755	675
	by	Sf times 100)	•	100%	100%
		chonic copies, go to line 16 on page 3. If you are not cla			
					i.
Form 3526, .	luly a	014 (Page 2 of 4)			

Time To Levy Property Taxes

ity and town councils may levy general property taxes of up to five mills on the dollar (Ark. Const. art. 12 § 4; ACA 26-25-102 and 103). ACA 14-14-904(b) requires the Quorum Court to levy the county, municipal and school taxes at its regular meeting in November of each year. ACA 26-73-202 requires the city or town council on or before the time fixed by law for levying county taxes to certify to the county clerk the rate of taxation levied by the municipality. ACA 14-14-904(b) establishes the November meeting of the Quorum Court as the time to levy those taxes.

In other words, the governing body of the city or town must levy and certify its property tax to the county court every year prior to the November meeting of the Quorum Court. As the Attorney General has explained, the "millage is an annual levy, and failure to levy by the required date results in a millage of zero for the following year." (Ark. Op. Atty. Gen. No. 91-044; citing Ark. Op. Atty. Gen. No. 85-5.)

The bottom line: If your city or town wishes to collect property taxes for the following year, make sure that council approval and certification to the county clerk occur prior to the November meeting of the Quorum Court. It would be advisable to have this done at the council's October meeting at the latest.

URBAN FORESTRY

Fruit tree groves go public

By Alison Litchy

appy, healthy people help make a sustainable community. If there is a relatively simple way to get fresh fruit to a community why not have the people involved? Community groves are a relatively simple solution to a basic widespread problem by providing fruit to people who have limited access or limited resources to acquire it. Ninety percent of Americans live in urban areas, many of which have limited access to fresh foods. The idea of using fruit trees in these urban areas is opening new doors for some community members. Planting trees for fruit is one of the oldest uses of trees, making groves a timeless solution.

Community groves are able to provide people with fresh food in a more sustainable way. Growing the trees in the community eliminates the shipment, reduces shelf time and keeps it local. The groves are often set up in vacant or reclaimed lots that are not used otherwise within the heart of a poor neighborhood. The local community can help care for these trees by bringing people together. These groves offer fresh fruit to families that may not be able to get it on their own. The trees can become a sense of pride for the community members. Some fruit tree varieties will take time to start to produce fruit, which can provide a great educational opportunity for both the adults and children in the area.

In San Francisco and other cities, demand for fresh local fruit is high. People have been known to "guerrilla graft." Guerrilla grafting is when a person grafts a fruitbearing branch onto public trees that otherwise do not bear fruit. Guerrilla grafting is causing issues for maintenance workers as well as for the structure of the tree. Guerrilla Grafting has spread fairly quickly and there are groups and websites to promote the activity. If the public is willing to go to those means for fresh fruit it is a strong indicator that a grove in the community would be well received. As always, this can be done best by promoting the right tree in the right place. Fruit trees do not make good street trees. Fruit trees require a different type of maintenance than standard street trees. There are many factors that are different such as watering times, pruning, and pest control. Fruit trees can be community assets when a grove is planted within a neighborhood or pocket park.

The Alliance For Community Trees, or ACTrees, has a guidebook available as well as a grant to help communities establish public fruit trees. The guidebook allows any enthusiastic group to help plan, implement, and maintain a neighborhood grove. Many factors need to be considered such as space, soil type, species, and



water. You can work with a local extension office or the Arkansas Forestry Commission for assistance with these decisions. There are lots of opportunities for partners to be involved: nonprofits, civic groups, businesses, government agencies, community gardens, and schools. Decisions that need to be made may include: Will there be free picking? Will it be donated to food banks or given to volunteers, or will harvesters be paid to pick the fruit? This program can be a great success with proper planning.

Neighborhoodfruit.com is an online resource that allows someone to register a fruit tree for the public so that people will know it is ok to take fruit from that tree. Citycitrus.com is a website to support planting of fruit trees that are maintained and harvested by communities for the health of their citizens and beautification of the city. City Citrus is based out of Baton Rouge, La., and provides a framework that can be utilized and designed for any community. Locally, Dunbar Garden in Little Rock has fruit and nut trees available as well. Visit dunbargarden.org for more information.

"We abuse the land because we regard it as a commodity belonging to us. When we see land as a community to which we belong, we may begin to use it with love and respect."—Aldo Leopold.



Alison Litchy is urban forestry partnership coordinator with the Arkansas Forestry Commission. Call Alison at 501-984-5867 or email alison.litchy@arkansas.gov.



fax 501-537-7253

ETC Engineers & Architects, Inc.

Architecture, Public Buildings Parks Planning and Design Aquatic Parks Stormwater, Hydraulic Modeling Water & Wastewater Systems Street and Drainage Designs

www.etcengineersinc.com 1510 S. Broadway, Little Rock, AR 72202 Phone (501) 375-1786



TAKE YOUR CITY LEADERSHIP TO THE NEXT LEVEL

FIND OUT MORE AND REGISTER NOW www.nlc.org/austin

Austin Convention Center | November 18-22, 2014



Little Rock welcomes new 12th Street Station

ittle Rock held a grand opening ceremony Sept. 25 to commemorate the completion of the 12th Street Station. The building was the largest project from the 2011 Little Rock Citizens Evaluations of New Tax (LR CENT) sales tax campaign, and it symbolizes the city's efforts to capitalize on 12th Street by creating a corridor of revitalization.

Little Rock Mayor Mark Stodola, the League's 2014-2015 president, explained why this investment is important to the City and the residents in this area.



"This is one of the most significant investments our city has made in recent years," Stodola said. "Interstate 630 has long separated our city. The presence of this station on 12th Street shows our commitment to ensure that the safety of our citizens is of utmost importance no matter where they live."

Chief of Police Kenton Buckner shared his vision for the station and his department.

"People move the needle. Our department and our officers will only achieve long-term success when the

police and the community work in concert toward a common destination," Buckner said.

The new station is the largest building the city has built in many decades at 44,000 square feet. The construction budget was \$12,495,642. The project was funded partly through the 3/8-cent capital sales tax, the special projects fund, and a grant from the Arkansas Economic Development Commission. Located at 3805 W. 12th St., the station will become the city's first LEED Silver Certified building, continuing the city's commitment to sustainability.

Fairs & Festivals

Oct. 17-18, **MCGEHEE**, Owlfest 2014, 870-222-4451, www.mcgeheeowlfest.weebly.com

- Oct. 18, **BEEBE**, 18th Beebe Fall Festival, 501-882-8135, beebenow.com
- Oct. 23-35, **WHITE HALL**, White Hall Founders' Day Festival, 870-247-2399
- Oct. 24-25, LAKE VILLAGE, Lake Chicot Fall Fest, 870-265-5997, lakevillagecamber.org; MOUNTAIN VIEW, 32nd Beanfest and Champion Outhouse Race, 870-269-8068

Oct. 25, **CORNING**, 28th Corning Harvest Festival, 870-926-1185; **HAZEN**, 38th Grand Prairie Rice Festival, 870-255-3042; **HUMPHREY**, Humphrey Fall Festival, 870-873-4615; **MAGNOLIA**, 9th Fall Festival, 870-234-4352, www.magnoliachamber.com; **RUSSELLVILLE**, 23rd Downtown Fall Festival & Chili Cookoff, 479-967-1437, www.mainstreetrussellville.com

League seminar covers municipal budget prep



s part of its voluntary certification program for municipal officials, the League hosted a municipal finance seminar focusing on the preparation of annual budgets on Sept. 11 at the League's North Little Rock headquarters. League staff members and guest speakers covered topics such as an overview of Arkansas statutes governing municipal budgets, various sources of revenue available to cities and

towns, analyzing expenditure requests, payroll and tax reporting, purchasing and bidding practices, and more.

A total of 111 city and town leaders participated in the seminar. The next workshop is focused on human resource and personnel matters, 9 a.m. to 3 p.m. Wednesday, Oct. 15 at League headquarters. For more information contact Ken Wasson at 501-374-3484 Ext. 211, or email kwasson@arml.org.



The State Aid City Street Committee has approved 172 requests for city street overlay projects totalling \$37.8 million of State Aid Street funds to date.

www.citystreet.arkansas.gov



Lessons from the rise of retail

By Ron Swager, Ph.D. CEcD and Mark S. Goodman CEcD

n retail programming, two trends have emerged as the field of economic development continues to evolve. One is the rise of retail as an economic development tool, and the other is the increased use of incentives to foster retail development projects. In turn, these trends necessitate much more sophistication in retail analysis than developers would have imagined years ago.

In the post World War II period when the U.S. manufacturing sector was expanding, most development efforts focused on attracting new industries. But as manufacturing growth subsided, the retail and service economy rose to dominance. Economic developers, however, did not view retail as a viable strategy because low wages and the non-basic nature of retail yielded a perception that retail was not worth the effort.

The landscape has changed over the last 20 years, as economic restructuring has left the retail and service sectors as among the only likely employment options for new workers and for those who lost jobs in other sectors. This is especially acute in rural areas where the remaining retail and service sector has become almost the only employer. Keep in mind that there are many communities in Arkansas that do not have any manufacturing establishments in them at all. Accordingly, for at least the last decade, local economic developers have come to recognize the value of—indeed the need for—including retail and service as a vital part of their diverse strategies. As a corollary, all communities—especially those in rural areas-have come to recognize the critical role of the retail sector in "plugging the leaks" of dollars flowing out of the local economy.

The second trend, the increased use of incentives for retail development, has emerged during this recent time period as well. The rationale behind this trend is two-fold. First, developers and retail/service businesses have discovered that this sector often can carry favorable wages, and (at least at the local scale) retail can provide a source of outside dollars into the community. While this effect is mitigated at the state scale, retail sector development also adds to the quality of life in ways that perhaps are less measured, but are nonetheless significant. Second, many local and state governments rely heavily on retail sales taxes as a primary source of revenue. Suddenly, we have discovered that retail jobs have become important and retail sales tax collections are critical to the support of government services.

Just as suddenly, the convergence of these two trends gives rise to a more critical examination of the claims behind them. What is the value of the retail sector? What constitutes the local retail sector and what is its geographic extent? What retail development strategy should we pursue? What kinds of retail activity should we emphasize? How do I place a value on a specific retail project? What are the local economic benefits of a project? Are incentives worthwhile? How much is too much in terms of incentives?

These questions can be answered only through considerable research, some of which has become quite sophisticated. Two main segments of this research center on retail market analysis by communities seeking to foster retail development and by businesses and/ or entrepreneurs seeking the best location for their next establishment. A third area of research—impact analysis—not only supports these research efforts, but is gaining widespread usage because it helps answer the above questions.

What is impact analysis?

Impact analysis identifies the measurable effects associated with a specific activity in an area. The typical activity that is analyzed is a change in the economic structure of the area economy. This change might be in the form of a new business attraction project; creation of a new business; or the retention, expansion, or downsizing of an existing business. Sometimes, impact analysis is used not to measure change, but to quantify the value of an existing activity.

There are several types of research that fall under the general term "impact analysis." In retail development, much as with other development efforts, the most commonly used analysis is fiscal impact analysis. Fiscal impact analysis is a type of cost-benefit analysis that identifies both the tax benefits and the government outlays associated with a project, from the point of view of the governmental unit.

Why are impact studies important?

There are several good reasons why impact studies are gaining acceptance in retail analysis:

- 1. Helps prioritize projects—From the local economic developer's point of view, impact analysis can help sort out which retail projects to pursue first. In other words, in the pleasant situation where there are multiple retail projects, the developer can focus on those which will yield the greatest economic advantage for the area.
- 2. Justifies accepting or rejecting a project— Experienced professionals develop a visceral sense of a good project or a bad one. Impact analysis can provide the quantitative evidence to back up our intuition. In some cases a project—either good or bad—may be controversial or even have political overtones. Nothing beats hard numbers in making the case for a good project that could be resisted or for a bad project that seems favorable on the surface. In this case, impact analysis can provide considerable public relations value.
- 3. Helps identify level of incentives—Incentives represent additional cost (or loss of benefit) over and above the ordinary government cost to serve a local business. As governments have begun to offer retail development inducements, major retail projects increasingly are seeking locational incentives. Out of consideration of the public interest, it is important that the total government costs do not exceed the total tax benefits. Impact analysis can help identify what that break-even point is.

We will continue with this topic in future issues, discussing more on impact studies and market research supporting retail and service development.



Dr. Ron Swager is Senior Research Professor with the Institute for Economic Advancement at the University of Arkansas at Little Rock. He may be reached at 501-683-7347 or rjswager@ualr.edu.



Mark Goodman is Director of the Center for Economic Development Education, Institute for Economic Advancement, UALR. Email Mark at msgoodman@ualr.edu.

THE INDUSTRY'S BEST WOOD PROCESSING EQUIPMENT... NOW AVAILABLE IN YOUR BACKYARD.

Bandit offers wood processing equipment for any size project, from chippers and stump grinders to horizontal grinders and more.

BEAST DE

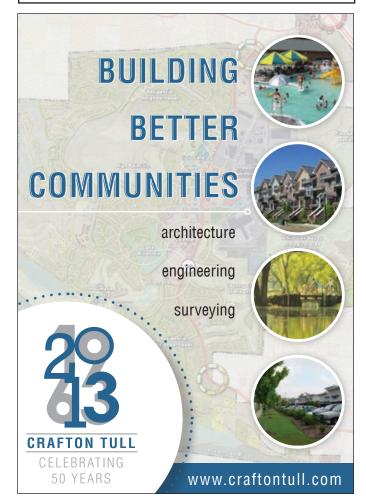
SEE OUR COMPLETE LINE OF PRODUCTS IN AC

www.youtube.com/banditchippers

Offering Chippers, Grinders, Parts, Service & More! Call your local Bandit dealer today!



Now Serving Arkansas Henard Utility Products • Searcy, AR Phone: 800.776.5990 Web: www.henardutility.com



Unique cities, similar planning issues

By Jim von Tungeln

ach city is unique. There is no doubt about that. Are planning issues facing each city also unique? Planning commissioners and elected officials seem to think so, and it may be true to some extent. My experience, however, leads me to think that many planning issues are universal enough to be predictable.

For example, there is a common but irreconcilable phenomenon that occurs somewhere during a city's growth. Those who live there, especially the elected officials, are proud of the growth. They brag about it and say they want more, believing growth means their city is blessed and that growth brings prosperity. As more growth occurs, however, forces rise to slow it down or stop it completely.

Some describe the phenomenon as "the last person who moves to a town wants to be the last person who moves there." Others describe it as folks wanting to "close the gate behind them." In either case, the result is more "anti" groups at hearings on development and more calls for exclusion of some types of housing and even some types of commercial development. Planning commissions and elected officials are left to deal with the revolt.

Close on the heels of this type of the resistance is the time-honored NIMBY, or "not in my back yard." This



Eureka Springs is certainly one of the most unique cities in Arkansas, but it faces many of the same challenges as the other 499 cities and towns in the state.

feeling allows the need for certain types of development as long as it doesn't occur near a particular neighborhood—my neighborhood. It is hard to find a city that doesn't deal with this on a regular basis.

Another close cousin to the gate-closing syndrome involves regulations. In order to spur development, a strong feeling often emerges to "let the market run free." After the market has done so for a while and Main Street is a parking lot, the feeling reverses itself to one of "let's regulate development clean out of town." Public policy experts almost universally agree that the best response lies somewhere in between.

The relationship between elected officials and planning commissioners represents another almost universal challenge. On visits, I often feel like a marriage counselor when each claims the other "just doesn't understand." It has been that way, I know, for 42 years. Saving the marriage is a daunting task.

If there has ever been a planning commission and elected body acting in perfect accord, I'm not sure I know about it, and I'm not even sure it is a good idea. Each does, or should do, the same thing: protect the health, safety, and welfare of the community. Each, however, approaches the matter from a slightly different perspective. The governing body holds the planning commission accountable. The voters hold the elected officials accountable. These perspectives can, and do, become mixed and confused at times. That's why communication is so important.

We shouldn't expect the governing body to allow the planning commission to run free. Nor, on the other hand, should we expect the governing body to ignore the commission. Again, organizations seem to work best when the two work together at a point somewhere between the extremes. Stated another way, it often helps when one body acts as a brake on the enthusiasm or excesses of the other.

Then there is the "they didn't do what they said they would" lament. One will find this in any city having a planning commission. Even in planned developments, things don't always turn out the way they were envisioned and local officials are left to explain it to the taxpayers. My all-time favorite was an upscale development of Tiffany's, Saks Fifth Avenue, and others that wound up being a metal monolith housing a warehouse discount store. It is memorable to me because I was one of the planning commissioners that approved it. The problem with results like this is that they last forever, or so it seems.

Anyone who has dealt in local planning has learned the lesson that "they don't do what you expect, they do what you inspect." Practically every city has a story about a development that fell short of its plans. Further, it is difficult and almost impossible for the city to have deficiencies in a subdivision corrected after a final plat is approved. That is why city attorneys are increasingly warning against "contingent approvals" or "deferred improvements."

Of course every city I have ever visited tells me that developers are claiming that their regulations are running business out of town or keeping development from coming to town. To test this claim, a group of us once did a quick analysis on a sample of fast-growth to no-growth cities. We rated their development regulations and developed an operational definition of "restrictive." Then we rated each city and compared the rating to population growth. Sorry, but the cities with the most stringent regulations were experiencing the fastest growth. While this did not control for other variables and fell way short of a scientific study, it does support a hypothesis that the market will go where the market wants to go, regulations be hanged.

The examples above don't suggest that cities don't have unique problems. They certainly do. Cities in our state that have converted from private developments deal with issues unknown to older, more traditional communities. Certainly, different dynamics act on cities in growth areas and cities that are reeling from historic trends of disinvestment. Issues can and do vary. This exercise simply points out that elected officials or planning commissions sometimes feel they are all alone with problems that affect no one else. It's not always true. Development issues are like acquaintances. Some are new and some have been hanging around forever like the grade school bully that never grows up.

What are the solutions to most of these issues? It will be no surprise to hear me say good planning and good government. Moreover, it helps to communicate with other cities, at Municipal League conventions, training sessions, or certification programs. Above all, budgeting money for staff training is essential. Simply being in the room with others of similar experience can prove both comforting and enlightening.

As a friend used to say on his email signature, "We're all in this together."



Jim von Tungeln is staff planning consultant and available for consultation as a service of the Arkansas Municipal League. He is a member of the American Institute of Certified Planners. Contact him at 501-944-3649. His website is www.planyourcity.com.

Breast cancer diagnosis and treatment options continue to advance

By V. Suzanne Klimberg, M.D.

hanks to recent advancements in early diagnosis and treatment, the survival rate for breast cancer has increased steadily during the past 20 years. However, breast cancer is still the second leading cause of cancer-related death for women in the United States, surpassed only by lung cancer.

One key to the successful treatment of breast cancer is early diagnosis. When found before it has spread to other parts of the body, breast cancer is highly treatable using methods such as surgery, radiation therapy, and/or chemotherapy.

The type of treatment used depends on the stage in which the cancer is found and, many times, on the preference of the patient. Many women have the option of choosing a lumpectomy to remove the tumor, or having a mastectomy to remove either one or both breasts. Reconstruction also is an option for women to consider and may be done at the time of the mastectomy or later.

The most effective way to detect breast cancer is with regularly scheduled mammograms. The latest mammography technology available in the Breast Center at the University of Arkansas for Medical Sciences (UAMS) is helping diagnose breast cancer earlier, at its most curable stage. Called breast tomosynthesis, this 3-D technology has been shown to detect a 41 percent increase of invasive breast cancers and a 29 percent increase of all breast cancers, according to a study published in the *Journal of the American Medical Association*.

While digital mammography is still considered one of the most advanced breast cancer screening tools available, tomosynthesis provides a view of the structures within the breast—such as milk ducts, fat, ligaments, and blood vessels—from angles not available on a traditional 2-D image.

For those who are diagnosed with breast cancer, three treatments developed at UAMS—home to Arkansas's only nationally accredited breast center of excellence—are improving outcomes and decreasing side effects. In a Radiofrequency Ablation (RFA)-Assisted Lumpectomy, the surgeon sears a one-centimeter margin of soft tissue following standard lumpectomy removal of a breast tumor. It's intended to give the patient a cancer-free area around the site where the tumor was removed so that a second surgery in the area around the lumpectomy and/or radiation therapy is unnecessary. This procedure has been shown to reduce the need for repeat surgery following lumpectomy by 86 percent and also can eliminate the need for radiation therapy.

A procedure known as Axillary Reverse Mapping (ARM) helps prevent lymphedema, the swelling of the arms due to faulty drainage of the lymph nodes after breast surgery. During surgery, the physician evaluates how the patient's fluid drains through the lymph node system in the arm. To prevent lymphedema, the surgeon uses the map to preserve the lymphatic draining system in the arm while taking the lymph nodes that drain the breast and are responsible for the spread of cancer.

For women who choose reconstruction, a procedure called total skin-sparing or nipple skin-sparing mastectomy gives improved results by allowing the surgeon to remove all the breast tissue while leaving the skin of the breast, including the skin overlying the nipple. By saving all the skin of the breast, the reconstruction process can take place at the same time as the mastectomy procedure.

While these advancements are helping to prolong and improve the lives of many women, the American Cancer Society still estimates that more than 200,000 women in the United States will be diagnosed with breast cancer this year and more than 40,000 will lose their fight with the disease. We must continue our quest for new and better ways to diagnose and treat breast cancer.



V. Suzanne Klimberg, M.D., is Director of the Breast Cancer Program, UAMS Winthrop P. Rockefeller Cancer Institute.

ANNOUNCING...

The 2014-2015 Voluntary Certified Continuing Education Program

The League's Voluntary Certified Continuing Education Program continues in 2014 with a series of workshops covering topics helpful to municipal leaders. The first 4 years of workshops were a great success and drew capacity crowds to cover issues such as municipal finance and budgeting, personnel matters and municipal operations.

- Who? For Arkansas mayors, aldermen, city directors, city managers, city clerks, clerk/treasurers, city recorders and recorder/treasurers.
- **What?** The certification plan is voluntary, approved by the Executive Committee, and consists of 21 credit hours of topics.
- **Why?** To increase the knowledge of local officials on how cities and towns function and equip them with the leadership skills needed to meet the challenges of the 21st Century.
- When? The next workshop is focused on Human Resource & Personnel Matters. The workshop will be held 9 a.m. to 3 p.m., October 15.

Where? Arkansas Municipal League headquarters, 301 W. Second Street, North Little Rock.

Schedule and topics to be covered:

Employment Law, The Hiring Process, Job Description, Interviewing, Sexual Harassment, Discipline and Discharge and many other HR related topics.

*For those city officials who have completed the 21 hours of core curriculum, you must obtain 6 hours of continuing education to maintain your certification status.

> For more information on the Certification Program, contact Ken Wasson at 501-374-3484 Ext. 211, or email kwasson@arml.org.



The League now offers online registration for meetings and seminars. We hope you enjoy the added convenience.

Look for registration invites sent to your email address. A unique email address is required. Submit your email address to info@arml.org.





Cities receive \$7.5 million in EDA grants

Seven Arkansas cities will receive \$7.5 million from the Economic Development Administration (EDA) to finance projects that will create jobs, promote innovation, increase resiliency to natural disasters, and accelerate long-term sustainable economic growth, the EDA has announced. This funding is provided to promote job creation and foster disaster resiliency in communities affected by devastating storms. The projects receiving funding are:

- Corning—\$1.2 million to construct rail improvements to an industrial site in the northeastern part of the city.
- Fayetteville—The University Of Arkansas Board Of Trustees will receive \$597,116 to expand the outreach services at the World Trade Center at the University of Arkansas and map existing transportation assets to better support international trade.
- Fort Smith—\$1.2 million to make infrastructure improvements for the new Arkansas Osteopathic Medical School in Fort Smith.
- Hope—\$1.2 million to construct an access road and install drainage improvements along Interstate 30.
- Morrilton—The University of Arkansas Community College at Morrilton will receive \$1.1 million to fund site preparation and water line improvements to support the construction of a new workforce training center on the college's campus.
- Pine Bluff—The Southeast Arkansas Economic Development District and Lake Providence Port Commission will receive \$1.2 million to upgrade the rail line that runs from Lake Village to Lake Providence, La.
- Stuttgart—\$1 million to construct a hanger, roadway, and parking lot at the Stuttgart Municipal Airport.

NWA ranked 26th fastestgrowing economy in U.S.

Northwest Arkansas's business development and job production grew by 5.6 percentage points in 2013 making the area the 26th fastest-expanding economy in the U.S., according to new statistics released by the U.S. Bureau of Economic Analysis (BLS). The BLS report from the U.S. Department of Commerce also spotlighted the fact that the Fayetteville-Springdale-Rogers area's professional and business service sector saw the greatest economic expansion among the nation's 381 largest metropolitan statistical areas in 2013, increasing real Gross Domestic Product growth by 3.33 percentage points. In the Fayetteville-Springdale-Rogers area, there are 41,600 payroll jobs in the professional and business service sector, up 1,000 from a year ago. Also, labor officials forecast that this "super sector" will add 12,548 additional jobs to the state's economy by 2022.

Springdale identified as sixth fastest growing city in U.S.

Financial website WalletHub analyzed 516 cities across the nation and named Springdale the nation's sixth fastest growing city, *NWA online* reported Sept. 30. The site used 10 metrics, including educational attainment increase and job growth, to identify cities that have expanded most quickly socioeconomically from 2008 to 2013. Other Arkansas cities on the list are Fayetteville at 126th, Fort Smith at 260th, and Little Rock at 317th.

New Hot Springs website earns top honors

Hot Springs earned top nationwide honors for its new website, www.cityhs.net, at the City-County Communications and Marketing Association's annual conference, recently held in Minneapolis, the city has announced. Hot Springs won a Savvy Award in the Digital Interactive-Overall Website category, and an Award of Excellence in the Most Creative with Least Dollars Spent category. More than 600 entries were submitted in this year's competition.

Named a nationwide winner of CivicPlus' "Extreme Website Makeover Contest" last May, Hot Springs received a \$42,725 package at no cost to its taxpayers. The package included a custom-designed premium CivicPlus website; three days' onsite training; and the waiver of annual fees for maintenance and support for the next two years. Following acceptance of the award by the Hot Springs Board of Directors, six months were spent rebuilding the site, which debuted in January.

Hot Springs' website is decentralized and requires no knowledge of HTML for its upkeep. It has several unique features, including citizen-contributed photos on its home page; information organized by service rather than by department; simplified, one-click navigation; and citizen engagement modules where residents can register opinions and contribute ideas for community advancement. Web Development Team members from each department customize their pages with targeted information that best serves their Web visitors.

"Special thanks go to PI Assistant and Webmaster Jeff Fields for his leadership in facilitating the city's Website Makeover and ongoing Web Team training," said Public Information Director Terry Payne. "Our Web team also deserves recognition for their ongoing efforts to provide timely, accurate and comprehensive information to all our online visitors."

Conway Police Chief A.J. Gary named Police Chief of the Year

The Arkansas Association of Chiefs of Police has named Conway Police Chief A.J. Gary the Chief of the Year, the *Log Cabin Democrat* reported Sept. 13.

"The neat thing about it is that the nominations came from other chiefs who recognize that we have a really good department here, and that's to the credit of the people that work here," Gary said. "It's not me, it's the command staff, the support staff and this entire department and agency. They do a great job, and that's noticed through out the state. Yes, I was selected as Chief of the year, but that's because of the quality of this department and the quality of our people."

In a press release, AACP communications director Alexis Teal wrote that in addition to Gary's service to AACP, the Conway Police Department is well trained and well managed.

"It is respected by both civilians and police and Chief Gary's council is sought and highly regarded. Chief Gary serves his city and his citizens, his department, his association, and his profession. For all of these reasons, the AACP is proud to honor Chief AJ Gary as their 2014 Chief of the Year."

Gary has been Conway's Chief of Police since 2007.

Obituaries

JAMES HUGH "SANDY" BREWER JR.,

60, a Conway alderman from 2001 to 2006, died Sept. 21.

CURTIS HOPPER, 87, a Rison alderman for 23 years, died Sept. 19.

J.B. HUTTON JR., 77, a Dermott firefighter for 46 years, died in the line of duty Oct. 1.

RICHARD LONG, 88, former mayor of Johnson, died Sept. 2.



October is Act 833 funding deadline

he deadline to apply for 2014 State Fire Grant Act 833 funds through the office of Fire Protection Service is October 31. Applications must be postmarked by that date to qualify for the 2014 funding year. Applications and program guidance documents are available on the ADEM website, www.adem.arkansas.gov. For more information on the grant program, contact Kendell Snyder, Fire and EMS Coordinator, at 501-683-6781, or email kendell.snyder@adem.arkansas.gov. Mail completed applications to Office of Fire Protection Services c/o Arkansas Department of Emergency Management, Bldg. #9501 Camp Joseph T. Robinson, North Little Rock, AR 72199-9600.

2014 State Turnback Funds

Actual Totals Per Capita											
	STREET		SEVERANCE	TAX	GENERAL						
MONTH	2013	2014	2013	2014	2013	2014					
January	\$3.2369	\$5.1428	\$0.3020	\$0.3163	\$3.1338	\$1.9533					
February	\$3.4064	\$4.5811	\$0.3873	\$0.4833	\$1.0094	\$1.0052					
March	\$3.0946	\$4.7165	\$0.3953	\$0.4463	\$1.0055	\$1.0055					
April	\$3.2024	\$4.8363	\$0.3438	\$0.5347	\$1.0056	\$1.0055					
Мау	\$3.5348	\$5.1527	\$0.3138	\$0.5897	\$1.0028	\$1.0053					
June	\$3.6607	\$4.9880	\$0.3573	\$0.6126	\$1.0055	\$1.0050					
July	\$3.5917	\$5.5230	\$0.4276	\$0.5581	\$2.8863	\$3.9543					
August	\$4.0882	\$4.9486	\$0.4603	\$0.6130	\$1.3763	\$1.0932					
September	\$5.0401	\$5.0410	\$0.4348	\$0.5763	\$1.0055	\$1.0910					
October	\$5.0134		\$0.3953		\$1.0055						
November	\$4.3811		\$0.3652		\$1.0053						
December	\$4.4869		\$0.3649		\$1.0055						
Total Year	\$46.7372	\$44.9301	\$4.5476	\$4.7303	\$16.4470	\$13.1183					

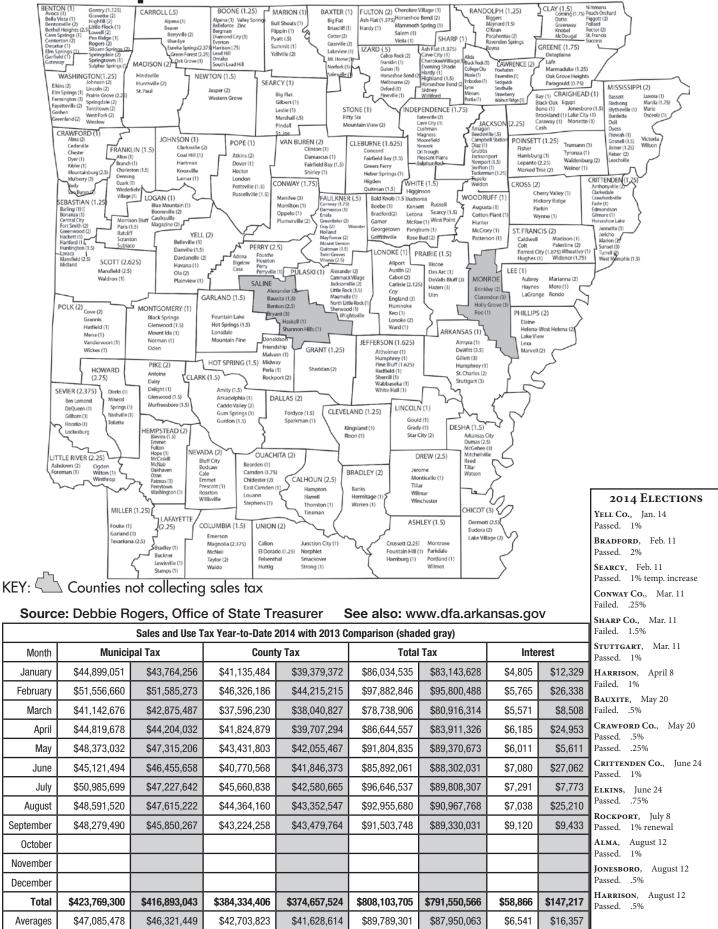
Actual Totals Per Month												
	STR	EET	SEVERAN	ICE TAX	GENERAL							
MONTH	2013	2014	2013	2014	2013	2014						
January	\$6,083,989.12	\$9,666,249.40	\$567,571.55	\$594,574.44	*\$5,890,046.27	*\$3,671,282.93						
February	\$6,402,534.31	\$8,610,432.52	\$728,037.16	\$908,313.92	\$1,897,309.37	\$1,889,234.55						
March	\$5,816,498.28	\$8,864,931.29	\$742,998.16	\$838,837.95	\$1,889,913.31	\$1,889,913.97						
April	\$6,019,069.40	\$9,090,103.48	\$646,153.53	\$1,005,050.29	\$1,890,083.64	\$1,889,913.97						
Мау	\$6,643,763.23	\$9,684,675.50	\$589,734.49	\$1,108,429.75	\$1,884,771.73	\$1,889,592.55						
June	\$6,880,560.47	\$9,380,093.69	\$671,509.25	\$1,151,947.00	\$1,889,910.83	\$1,889,914.20						
July	\$6,750,810.43	\$10,386,236.87	\$803,621.40	\$1,049,503.01	**\$5,424,973.20	***\$7,436,192.77						
August	\$7,684,015.71	\$9,310,016.61	\$865,190.21	\$1,153,167.19	\$2,586,803.92	\$2,056,570.50						
September	\$9,473,119.80	\$9,483,759.74	\$817,319.05	\$1,084,169.71	\$1,889,909.64	\$2,052,581.22						
October	\$9,422,855.56		\$742,984.39		\$1,889,909.64							
November	\$8,234,597.41		\$686,466.96		\$1,889,429.45							
December	\$8,433,440.86		\$685,869.13		\$1,889,909.64							
Total Year	\$87,845,254.58	\$84,476,499.10	\$8,547,455.28	\$8,893,993.26	\$30,912,970.64	\$24,665,196.66						

* Includes \$2 million appropriation from the Property Tax Relief Fund

** Includes \$3,516,799.83 supplemental in July 2013

*** Includes \$3,516,800.29 supplemental and \$2 million appropriation from Category B of Budget Stabilization for July 2014

Local Option Sales and Use Tax in Arkansas



September 2014 Municipal Levy Receipts and September 2014 Municipal/County Levy Receipts with 2013 Comparison (shaded gray)

•		•		•		wumcipai/coui		•		
CITY SALES AND US		LAST YEAR	Gassville		35,640.42	North Little Rock			Cotter	12,260.09
Alexander		58,235.81 191,017.12	Gentry		37,049.70 1,061.37	Oak Grove		567.74 15,034.94	Gassville	26,264.40 9,365.70
Almyra	3 139 30	2,238.77	Gillett		8,642.52	Oppelo		2,595.80	Mountain Home 171,767.82	157,333.63
Alpena		3,606.73	Gillham		2,288.56	Osceola		NA	Norfork	6,458.67
Altheimer	2,311.43	2,480.79	Gilmore		248.93	Oxford	1,889.98	1,465.36	Salesville 6,209.48	5,687.67
Altus		6,764.16	Glenwood		61,966.51 15.134.34	Ozark		71,547.49	Benton County 596,604.39	616,171.69
Amity		8,608.18 526.97	Gosnell		3,118.91	Palestine Pangburn		20,002.29 5,993.96	Avoca	6,772.03 367,202.36
Arkadelphia	158.431.72	127,881.51	Grady		5,874.81	Paragould		272.337.21	Bentonville	489,876.06
Ash Flat		83,609.90	Gravette	70,529.99	167,591.16	Paris		26,766.41	Bethel Heights 32,821.82	32,916.52
Ashdown		108,059.56	Green Forest		23,268.16	Patmos		61.12	Cave Springs 23,924.51	23,993.53
Atkins		50,862.45	Greenbrier		136,589.95	Patterson		1,546.43	Centerton	132,040.76
Augusta		25,928.54 21,879.07	Greenwood		16,883.73 168,086.72	Pea Ridge Perla		29,692.16 2,359.54	Decatur	23,577.22 527.33
Avoca		2,866.79	Guion		5,215.53	Perryville		18,163.80	Garfield	6,966.31
Bald Knob	51,330.96	56,879.64	Gum Springs		195.24	Piggott	61,307.61	67,945.75	Gateway	5,620.23
Barling		20,388.15	Gurdon		18,307.20	Pine Bluff		883,259.72	Gentry	43,823.93
Batesville		555,215.56 18,194.95	Guy		5,358.34 6,002.86	Pineville		1,874.13 2,890.21	Gravette	32,264.29 8,090.36
Bay		5,566.07	Hamburg	31 386 27	30,073.09	Plumerville		14,613.80	Little Flock	35,872.34
Bearden		11,550.39	Hardy		22,441.87	Pocahontas		108,278.23	Lowell 101,385.11	101,677.63
Beebe		87,174.86	Harrisburg		21,294.36	Portia		2,329.49	Pea Ridge	66,526.89
Beedeville		94.36 115,638.76	Harrison		247,675.94 1,733.20	Portland		NA	Rogers	776,618.90 208,697.94
Bella Vista Belleville	2 106 14	2,327.82	Hartford Haskell	22 153 72	18,850.37	Pottsville Prairie Grove	83 104 07	25,200.62 80,341.03	Siloam Springs 208,097.54 Springdale 90,661.29	84,012.06
Benton	1,089,061.39	669,982.89	Hatfield		2,996.04	Prescott		50,245.23	Springtown	1,207.31
Bentonville	1,394,637.34	1,688,780.08	Havana	2,429.42	2,581.37	Pyatt	624.06	529.97	Sulphur Springs 7,070.82	7,091.21
Berryville		217,573.99	Hazen		51,359.11	Quitman		26,646.92	Boone County 368,012.12	345,373.67
Bethel Heights Black Rock	7 806 34	56,042.08 8,144.60	Heber Springs Helena-West Helena	227 726 03	154,822.32 251,245.16	Ravenden		2,578.03 23,339.09	Alpena	3,644.44 5,186.76
Blevins		1,733.24	Hermitage		5,203.08	Redfield		13,636.86	Bergman	5,015.39
Blue Mountain		126.29	Highfill		63,557.27	Rison	14,203.84	12,412.33	Diamond City 9,519.63	8,934.02
Blytheville		521,681.11	Highland		25,116.42	Rockport		42,747.81	Everton	1,519.47
Bonanza Bono	14 609 25	1,519.54 10,058.87	Holly Grove Hope		8,090.78	Roe		849.63	Harrison	147,868.36 3,096.06
Booneville		85,763.60	Horatio		186,260.12 NA	Rose Bud		13,329.36	Omaha	1,930.75
Bradford		NA	Horseshoe Bend		25,905.31	Russellville		961,392.30	South Lead Hill 1,241.69	1,165.31
Bradley	1,534.15	4,687.22	Hot Springs		1,574,785.17	Salem	24,358.68	21,647.51	Valley Springs 2,227.74	2,090.70
Branch		1,674.17	Hoxie		18,199.19	Salesville		3,502.33	Zinc	1,176.74
Briarcliff Brinkley		1,002.41 115,251.79	Hughes		10,016.27 2,366.24	Searcy	10 109 38	305,316.55 10,037.58	Bradley County 116,318.10 Banks 898.15	123,903.30 956.72
Brookland		15,099.33	Huntington		2,096.17	Sheridan	180.557.73	184,903.18	Hermitage	6,403.87
Bryant	950,648.04	898,137.60	Huntsville	118,286.03	48,589.86	Sherrill	550.37	1,048.49	Warren 43,480.77	46,316.18
Bull Shoals	15,145.41	15,403.52	Imboden		5,932.71	Sherwood	400,596.92	390,304.11	Calhoun County 65,307.85	52,723.68
Cabot Caddo Valley	650,295.86	670,325.01 55,595.05	Jacksonville Jasper		603,029.76 26,292.42	Shirley Siloam Springs		2,769.46 497,788.80	Hampton	11,609.21 2,227.14
Calico Rock		23,860.31	Jennette		20,292.42	Sparkman		3,097.94	Thornton	3,568.69
Camden		268,728.27	Johnson		47,655.11	Springdale	1,951,707.34	1,803,952.57	Tinsman 755.00	473.49
Caraway	4,466.67	4,460.61	Joiner	2,448.99	2,200.80	Springtown		198.46	Carroll County 169,833.94	161,989.78
Carlisle		55,291.36	Jonesboro		1,876,061.02	St. Charles		2,042.39	Beaver	593.02
Cave City Cave Springs	24 087 16	NA 20,803.42	Junction City Keiser		4,895.21 2,891.42	Stamps		15,730.51 69,194.49	Blue Eye	177.91 247,387.10
Centerton		87,715.71	Keo		2,034.58	Stephens		8,897.08	Dermott	25,832.27
Charleston	29,945.79	24,030.59	Kibler	2,715.93	1,965.91	Strong		9,463.50	Eudora 19,006.87	20,288.48
Cherokee Village		12,280.10	Kingsland		2,527.99	Stuttgart		380,058.06	Lake Village	23,024.60
Cherry Valley Chidester		5,537.29 2,253.10	Lake City	11,116.25	9,919.33 76,221.36	Sulphur Springs Summit		1,366.95 3,749.90	Clark County	449,765.11 52,113.93
Clarendon		43,006.53	Lakeview		4,871.31	Sunset		2,078.38	Corning	NA
Clarksville	358,296.22	350,281.48	Lamar	10,286.96	9,975.16	Swifton		2,885.11	Datto 1,049.05	360.00
Clinton		86,645.74	Lepanto		20,342.58	Taylor	6,270.88	5,756.78	Greenway	752.40
Coal Hill		1,707.77 1,754,216.09	Leslie		4,601.23 10,405.79	Texarkana	102 1/1 50	426,650.74 212,563.47	Knobel	1,033.21 669.60
Corning		85,689.62	Lincoln		37,692.69	Thornton	1.023.44	1,228.35	Nimmons	248.40
Cotter	12,076.66	10,345.17	Little Flock		NA	Tontitown		109,236.61	Peach Orchard 1,416.21	486.00
Cotton Plant		1,406.62	Little Rock		5,594,127.69	Trumann		66,262.28	Piggott 26,918.58	NA
Cove		8,932.73 153,754.41	Lonoke		148,483.67 327.471.03	Tuckerman		13,954.68 6.665.97	Pollard	799.21 NA
Damascus		14,443.37	Luxora		2,573.50	Twin Groves		0.93	St. Francis	900.01
Danville		42,440.04	Madison	1,228.78	1,201.85	Tyronza		2,624.83	Success 1,563.09	536.41
Dardanelle		147,892.38	Magazine		8,620.67	Van Buren		594,930.43	Cleburne County 410,500.78	444,404.81
Decatur		15,231.57 3,733.62	Magnolia		417,938.11 147,197.45	Vandervoort Vilonia		375.58 100,715.78	Concord	3,299.27 2,474.46
De Queen		91,920.89	Mammoth Spring .		7,863.12	Viola		2,451.90	Greers Ferry	12,047.76
Dermott	33,415.45	34,594.64	Manila	40,865.75	42,302.49	Wabbaseka		508.34	Heber Springs 89,491.14	96,882.38
Des Arc		20,052.33	Mansfield		29,897.06	Waldenburg		9,123.94	Higden 1,498.80	1,622.59
DeValls Bluff DeWitt		13,359.73 152,151.54	Marianna Marion		78,624.74 158,272.20	Waldron Walnut Ridge		43,429.87 64,898.44	Quitman	9,897.82 38,830.27
Diamond City		2,832.00	Marked Tree		54,728.68	Ward		20,332.05	Kingsland	1,913.63
Diaz	3,881.95	5,287.16	Marmaduke	19,583.31	14,790.16	Warren	64,491.30	66,010.75	Rison	5,753.75
Dierks		18,033.37	Marshall		13,117.63	Washington		1,765.90	Columbia County 413,312.46	422,280.69
Dover		18,934.19 139,529.90	Marvell		24,570.70 159,795.86	Weiner		8,046.70 35,580.91	Emerson	752.29 23,666.37
Dyer		1,291.60	Mayflower		84.650.55	West Memphis		556,787.62	McNeil	1,054.84
Earle	20,648.31	22,478.36	Maynard	4,861.06	5,837.24	Wheatley	2,742.41	5,071.73	Taylor 1,132.48	1,157.05
East Camden		3,256.43	McCrory		20,458.72	White Hall		58,997.05	Waldo	2,804.71
El Dorado Elkins		510,535.48 45,002.91	McGehee McRae		175,079.28 3,224.02	Wickes		2,712.43 4,799.16	Conway County	395,030.29 4,178.35
Elm Springs		4,939.75	Melbourne		59,856.35	Wiederkehr Village		2,591.38	Morrilton	93,625.43
England	64,258.44	65,029.75	Mena	124,574.27	127,795.68	Wilton	1,278.78	1,368.62	Oppelo 9,385.08	10,805.60
Etowah		534.53	Menifee	5,209.05	5,911.66	Wynne	123,273.87	115,492.83	Plumerville	11,428.19
Eudora Eureka Springs		30,191.57	Mineral Springs Monette		3,819.54 NA	Yellville	40,086.24	37,441.49	Craighead County 270,890.22 Bay	262,538.61
Fairfield Bay		238,049.65 30,413.31	Monticello		NA 172,307.39	COUNTY SALES AND	DUSE. AMOUNT	LAST YEAR	Black Oak	26,227.65 3,815.46
Farmington	139,985.82	121,525.93	Moro	2,518.40	3,048.04	Arkansas County	266,318.86	307,473.56	Bono	31,033.38
Fayetteville	2,964,262.98	2,931,219.85	Morrilton	143,104.77	136,799.03	Ashley County	227,427.67	218,818.62	Brookland 24,672.83	23,912.16
Flippin	45,866.86	43,730.17 81,709.52	Mount Ida		19,706.65	Crossett		53,250.59	Caraway	18,625.85
Fordyce		7,993.62	Mountain View		358,179.58 174,837.92	Fountain Hill Hamburg		1,692.18 27,626.10	Cash	4,980.49 1,631.04
Forrest City	300,702.85	163,634.72	Mountainburg	12,525.59	14,103.26	Montrose	3,557.72	3,423.04	Jonesboro 1,010,699.42	979,539.30
Fort Smith	3,301,263.42	3,277,051.57	Mulberry	26,554.27	22,850.75	Parkdale		2,678.48	Lake City	30,319.80
Fouke		7,863.14 334.56	Murfreesboro Nashville		55,080.50 93,732.67	Portland		4,157.94 5,318.30	Monette	21,858.79 226,293.25
Franklin		2,388.50	Newport		93,732.07	Baxter County		303,026.50	Alma	43,794.26
Garfield	8,256.01	8,294.13	Norfork	8,727.27	5,436.52	Big Flat	1,435.08	1,314.48	Cedarville	11,265.77
Garland		3,168.50	Norman	1,872.66	2,424.87	Briarcliff	3,256.52	2,982.87	Chester1,412.02	1,284.98

_										
Dyer		7,079.49	Sulphur Rock		5,203.43	Dyess	4,470.12	Searcy County		37,828.18
Kibler		7,766.43 5,099.50	Izard County Jackson County		40,863.88 248,758.96	Etowah	3,826.86 38,682.89	Big Flat		6.18 172.90
Mulberry		13,375.07	Amagon		892.22	Joiner	6,279.97	Leslie		2,723.18
Rudy		492.98	Beedeville	1,127.44	974.16	Keiser	8,275.17	Marshall		8,367.15
Van Buren	202,398.78	184,188.04	Campbell Station	2,686.89	2,321.60	Leachville	21,729.15	Pindall	731.92	691.60
Crittenden County		651,457.83	Diaz	13,887.53	11,999.46	Luxora 12,164.18	12,843.42	St. Joe		815.11
Anthonyville		951.52	Grubbs	4,067.21	3,514.26	Manila	36,436.93	Sebastian County		850,763.09
Clarkedale Crawfordsville		2,192.62 2,830.91	Jacksonport		1,930.11 71,732.75	Marie	915.83 84,572.49	Barling		77,755.67 9,617.02
Earle		14,266.82	Swifton		7,265.23	Victoria	403.40	Central City		8,396.07
Edmondson		2,523.59	Tuckerman		16,952.20	Wilson	9,845.18	Fort Smith		1,441,866.74
Gilmore		1,398.91	Tupelo	1,896.63	1,638.77	Monroe CountyNA	NA	Greenwood		149,724.40
Horseshoe Lake		1,725.73	Weldon		682.82	Montgomery County 53,296.93	50,768.09	Hackett		13,580.90
Jennette		611.69 703.29	Jefferson County Altheimer		651,969.39 9.393.65	Black Springs 688.82	656.14	Hartford		10,737.61 10,620.53
Jericho		703.29	Humphrey		2,940.29	Glenwood	278.36 7,131.39	Huntington		38,284.09
Sunset		1,053.17	Pine Bluff		468,565.37	Norman	2,505.27	Mansfield		12,092.35
Turrell		3,271.20	Redfield		12,381.67	Oden	1,537.62	Midland		5,435.70
West Memphis		155,108.88	Sherrill		801.90	Nevada County 102,325.68	32,430.10	Sevier County		243,805.71
Cross County		256,100.35	Wabbaseka		2,434.33	Bluff City 942.04	899.22	Ben Lomond		1,110.62
Cherry Valley Hickory Ridge		6,578.08 2,748.44	White Hall		52,753.33 112,220.52	Bodcaw 1,048.40	1,000.75	De Queen		50,506.35 1,225.51
Parkin		2,740.44	Johnson County Clarksville		82,429.76	Cale 600.17 Emmet	572.89 3,444.61	Gillham Horatio		7,996.46
Wynne		84,544.94	Coal Hill		9,089.01	Prescott	23,901.97	Lockesburg		5,660.33
Dallas County		154,721.28	Hartman		4,661.26	Rosston 1,982.85	1,892.72	Sharp County		73,599.93
Desha County		112,487.54	Knoxville		6,565.28	Willisville1,154.77	1,102.28	Ash Flat		8,803.60
Arkansas City		4,353.44	Lamar		14,414.88	Newton County 57,286.47	51,463.17	Cave City		15,648.86
Dumas		55,976.14	Lafayette County		95,415.72	Jasper	2,059.41	Cherokee Village		34,837.12
McGehee		50,183.45	Bradley		4,496.81	Western Grove	1,697.03	Evening Shade		3,880.77
Mitchellville Reed		4,282.07 2,045.88	Buckner		1,969.14 9,165.47	Bearden	324,908.59 8,524.68	Hardy		6,557.79 9,387.52
Tillar		249.79	Stamps	8.090.01	12,122.76	Camden	107,511.58	Horseshoe Bend		71.87
Watson	2,334.82	2,509.75	Lawrence County		132,541.05	Chidester 2,656.27	2,550.34	Sidney		1,625.97
Drew County	404,948.37	407,489.77	Alicia	737.33	714.82	East Camden	8,215.82	Williford	709.84	673.74
Jerome		442.87	Black Rock		3,816.20	Louann	1,447.25	St. Francis County	141,080.44	144,913.94
Monticello		107,503.40	College City		2,622.92	Stephens	7,862.83	Caldwell		9,534.94
Tillar		2,316.54	Hoxie		16,025.75	Perry County	99,187.85 883.93	Colt		6,494.06 264.074.96
Wilmar		5,802.71 1,896.38	Imboden Lynn		3,902.67 1,660.22	Adona	883.93 1,332.23	Forrest City		264,074.96 24,756.50
Faulkner County		662,223.28	Minturn		628.35	Casa	723.21	Madison		13,211.48
Enola		2,016.46	Portia		2,519.16	Fourche	262.22	Palestine		11,699.64
Holland		3,322.99	Powhatan	428.13	415.06	Houston	731.67	Wheatley		6,098.92
Mount Vernon		865.05	Ravenden		2,709.39	Perry1,138.28	1,141.91	Widener		4,690.16
Twin Groves		1,998.57	Sedgwick		876.23	Perryville	6,174.79	Stone County		87,308.41
Wooster		5,130.64	Smithville		449.64	Phillips County 107,882.95	117,737.42	Fifty Six		1,594.46
Franklin County Altus		144,180.69 5,648.74	Strawberry		1,740.93 28,189.19	Elaine	13,179.74 208,846.20	Mountain View Union County		25,327.09 530,844.39
Branch		2,734.94	Lee County		36,797.90	Lake View	9,180.24	Calion		15,475.83
Charleston		18,794.35	Aubrey		1,140.29	Lexa	5,926.74	El Dorado		658,942.62
Denning	4,547.86	3,509.97	Haynes		1,006.14	Marvell	24,577.32	Felsenthal		3,792.08
0zark	35,571.82	27,453.76	LaGrange	576.99	596.98	Pike County 153,890.16	177,503.34	Huttig	20,844.12	21,211.37
Wiederkehr Village .		283.18	Marianna		27,601.78	Antoine 986.91	1,138.34	Junction City		18,920.67
Fulton County		108,632.55	Moro		1,448.84	Daisy	1,118.88	Norphlet		23,872.77
Ash Flat		429.78		1,283.65	1,328.10	Delight 2,353.40 Glenwood	2,714.51	Smackover		62,806.40
Hardy		3,341.33 176.97	Lincoln County Gould		55,890.85 4,424.12	Murfreesboro 13,842.02	21,268.49 15,965.96	Strong Van Buren County		17,869.92 259,708.25
Horseshoe Bend		71.63	Grady		2,373.27	Poinsett County 117,647.17	113,875.91	Clinton		23,069.81
Mammoth Spring		4,116.62	Star City		12,019.66	Fisher	1,703.20	Damascus		2,216.55
Salem		6,889.12	Little River County		161,141.23	Harrisburg	17,581.94	Fairfield Bay		19,106.63
	1,517.18	1,419.95	Ashdown	30,062.10	32,868.85	Lepanto 14,936.94	14,458.13	Shirley		2,580.06
Garland County		1,977,449.49	Foreman		7,035.87	Marked Tree	19,598.29	Washington County		1,179,712.32
Fountain Lake		6,713.27	Ogden		1,252.68	Trumann	55,724.52	Elkins		35,135.98
Hot Springs		201,300.83 1,254.57	Wilton		2,602.78 1,336.19	Tyronza	5,819.91 465.90	Elm Springs Farmington		19,863.50 79,268.25
Mountain Pine		10,276.76	Logan County		98,670.88	Weiner	5,468.58	Fayetteville		976,323.71
Grant County		167,890.81	Blue Mountain		972.20	Polk County	235,916.03	Goshen		14,210.96
Greene County	491,369.47	464,689.25	Booneville	29,307.21	31,283.02	Cove	7,076.56	Greenland		16,705.51
Delaplaine		1,198.65	Caulksville		1,670.00	Grannis	10,262.86	Johnson		44,503.80
Lafe		4,732.61	Magazine	470.00	6,640.78 501.78	Hatfield	7,650.83	Lincoln		29,841.70
Marmaduke Oak Grove Heights .		11,480.19 9,186.22	Paris		501.78 27,692.14	Mena 102,764.62 Vandervoort 1,558.40	106,278.00 1,611.68	Springdale		58,117.67 845,797.80
Paragould		269,830.89	Ratcliff	1.483.72	1,583.75	Wickes	13,967.85	Tontitown		32,641.43
Hempstead County	333,675.34	562,120.87	Scranton	1,645.32	1,756.24	Pope County 311,416.53	327,840.60	West Fork	32,148.07	30,743.98
Blevins	3,115.60	3,492.97	Subiaco	4,201.43	4,484.68	Atkins	39,372.72	Winslow	5,425.07	5,188.12
Emmet		476.82	Lonoke County		257,748.76	Dover	17,989.26	White County		919,986.65
Fulton		2,228.85 111.941.26	Allport		1,042.23 18,470.18	Hector	5,874.58	Bald Knob Beebe		35,801.91 90,400.74
McCaskill		1,064.52	Austin		18,470.18 215,479.41	Pottsville	13,563.75 37,049.00	Bradford		90,400.74 9,379.93
McNab		754.04	Carlisle		20,065.25	Russellville	364,484.91	Garner		3,509.75
Oakhaven	623.12	698.59	Coy	797.20	870.04	Prairie County 62,872.89	32,904.23	Georgetown	1,440.57	1,532.43
Ozan	840.72	942.55	England	23,459.36	25,602.68	Biscoe 2,612.66	2,728.24	Griffithville	2,613.94	2,780.61
Patmos		709.68	Humnoke		2,573.86	Des Arc	12,904.65	Higginson		7,674.49
Perrytown		3,016.15	Keo		2,320.10	DeValls Bluff	4,652.29	Judsonia		24,951.35
Washington Hot Spring County		1,995.97 268,615.28	Lonoke		38,471.99 36,858.81	Hazen	11,033.21 1,277.69	Kensett		20,366.43 3,151.36
Donaldson		2,173.21	Madison County		165,029.71	Pulaski County	797,525.98	McRae		8,428.34
Friendship		1,270.71	Hindsville		348.16	Alexander	3,860.69	Pangburn		7,427.32
Malvern	81,711.56	74,495.62	Huntsville	15,503.54	13,390.04	Cammack Village 12,788.00	12,563.59	Rose Bud	5,599.64	5,956.69
Midway		2,808.57	St. Paul	746.76	644.97	Jacksonville 472,290.31	464,002.03	Russell	2,509.38	2,669.39
Perla		1,740.01	Marion County		83,719.69	Little Rock 3,222,377.33	3,165,827.42	Searcy		282,485.33
Rockport Howard County		5,451.08 302,478.04	Bull Shoals		14,422.95 10,022.10	Maumelle	280,766.71 1,019,220.93	West Point		2,286.28 20,101.67
Dierks		14,818.00	Pyatt		1,634.60	Sherwood	482,961.92	Augusta		20,791.89
Mineral Springs		15,798.89	Summit		4,467.42	Wrightsville	34,582.57	Cotton Plant		6,136.40
Nashville	66,508.56	60,514.44	Yellville	9,269.25	8,905.25	Randolph County 119,541.33	117,986.26	Hunter	904.79	992.79
Tollette	3,449.77	3,138.83	Miller County	332,804.51	520,605.42	Biggers 2,898.28	2,860.57	McCrory	14,898.83	16,347.97
Independence County		682,972.08	Fouke		13,700.14	Maynard	3,511.83	Patterson		4,273.73
Batesville		116,940.09 1,848.58	Garland Texarkana		13,700.14 308,253.22	0'Kean 1,620.36 Pocahontas	1,599.28 54,474.54	Yell County Belleville		92,547.67 2,633.93
Cushman		5,157.78	Mississippi County	575 929 48	308,253.22 608,088.97	Ravenden Springs 985.58	54,474.54 972.76	Danville		2,633.93
Magness		2,305.03	Bassett		1,886.17	Reyno	3,759.14	Dardanelle		28,340.15
Moorefield	1,550.96	1,563.31	Birdsong	423.37	447.01	Saline County NA	NA	Havana	2,095.04	2,239.74
Newark	13,313.36	13,419.35	Blytheville	161,294.12	170,300.68	Scott County 147,762.49	139,187.32	0la	7,156.66	7,650.94
Oil Trough		2,966.86	Burdette	1,972.29	2,082.42	Mansfield 6,953.53	6,549.99	Plainview	3,396.76	3,631.36
Pleasant Plains	3,950.99	3,982.44	Dell	2,302.73	2,431.31	Waldron 27,814.11	26,199.96			

OCTOBER 2014

Changes to 2014 Directory, Arkansas Municipal Officials

Submit changes to Whitnee Bullerwell, wvb@arml.org.

Ashdown

Delete Add Delete Add	PRD Al	David Bearden (Vacant) Tina Chandler (Vacant)	L
Black Oa l Delete Add	Μ	(Vacant) Eddie Dunigan	L
Camden Delete Add Delete Add	AM CEO	Kathy Lee Tom Vaughan Tom Vaughan (Vacant)	N
Hartford Delete Add		(Vacant) Mary Radley	
Huntingto Delete Add Delete Add	M M FC	Craig Cotner Gary Lawrence Gary Lawrence (Vacant)	R

Jonesboro PC (Vacant) Delete PC Rick Elliott bbA Lake City Delete E-Mail lakecitysimpson@yahoo.com E-Mail lccityhallclerk@gmail.com Add Leachville Delete PC Keith Evans Add /A/PC Chuck Brown Monticello AM Zack Tucker Delete AM (Vacant) Add Delete AL Ricky Calhoun Delete M Tim Chase Add M Joe Rodgers AL Jerald Sheppard Add Rison Delete AL Curtis Hopper Add AL (Vacant) Yellville Delete AL Nathan Rogers Add AL (Vacant)

CALENDAR

Health/Wellness Seminar

9:00 a.m. November 7, 2014 League Headquarters 301 W. Second Street North Little Rock, AR

National League of Cities

2014 Congress of Cities and Exposition Wednesday-Saturday November 19-22, 2014 Austin Convention Center Austin, TX Arkansas Municipal League

Winter Conference Wednesday-Friday January 14-16, 2015 Statehouse Convention Center Little Rock, AR

MUNICIPAL MART

To place a classified ad in *City & Town*, please contact the League at 501-374-3484 or e-mail citytown@arml.org. Ads are FREE to members of the League and available at the low rate of \$.70 per word to non-members. For members, ads will run for two consecutive months from the date of receipt unless we are notified to continue or discontinue. For non-members, ads will run for one month only unless otherwise notified.

- DIRECTOR OF ENGINEERING—Springdale is accepting resumes for a Director of Engineering working within the city's Engineering Department. Salary range: \$60,089-\$91,091. Position responsible for providing professional expertise related to civil engineering issues, overseeing the Engineering division and responsible for construction projects of the Capital Improvement Program. Education and experience: Bachelor's degree (B.A. or B.S.) from four-year college or university and 9-10 years of related experience and/or training; or equivalent combination of education and experience and a minimum of 5 years of management experience. Certifications, licenses, and registrations: Applicant should have registration as a Professional Engineer in the state of Arkansas as well as a valid Arkansas driver's license and acceptable driving record. For complete job description, contact the Human Resources Department. Please submit resume with salary history to: Human Resources Director, City of Springdale, 201 Spring Street, Springdale, AR 72764; email: jobs@springdalear.gov; fax 479-750-8523. Open until filled. Submitted resumes will be subject to disclosure under the Arkansas Freedom of Information Act. EOE.
- PARKS & REC SUPERINTENDENT—Ashdown is accepting applications for this position. Previous experience and/or formal education in parks and recreation management is desired. Experience and related skills in park facility and grounds maintenance, including baseball, softball, tennis, volleyball & playgrounds, business management, budgeting, supervision of staff, organization of leagues with excellent people skills required. Paid vacation, holidays and annual sick days. Salary negotiable DOE. Resumes should be sent either by email to mayor@ashdownarkansas.org or mail to Mayor, City of Ashdown, P.O. Box 135, Ashdown, Ar. 71822
- **POLICE CHIEF**—Ashdown is seeking qualified applicants for the position of full-time Police Chief to lead the department of 13 full time plus auxiliary. This position will be open due to a retirement later this year. Send resume with cover letter to Mayor, P.O. Box 135, Ashdown, AR 71822; or email mayor@ashdownarkansas.org . EOE.
- POLICE CHIEF—Lakeview (Baxter County) is seeking qualified applicants for the position of full-time Police Chief. Must be certified and meet all requirements for law enforcement standards and training. Position will be open 1st Quarter 2015. Send resume to City of Lakeview, Attn: Mayor, 14 Skyles Lane, Lakeview, AR 72642. Applications available upon request, office hours 9-Noon Mon-Thur., 870-431-8744 Ext 301.
- **POLICE CHIEF**—Leachville is accepting applications for a full-time police chief. Must be a certified police officer. Send Resume to: City of Leachville, Attn: Mayor, P.O. Box 67, Leachville, AR 72438 Deadline: Nov. 7, 2014.
- **POLICE & FIRE EXAMINATIONS**—Maumelle, will be testing Saturday, Oct. 18, 2014, for Entry Level Police & Fire Examination and will be accepting applications through 5 p.m., October 7, 2014. NOTE: No applications will be accepted after Oct. 7, 2014. NOTE: A City of Maumelle Employment Application must be completed. A job description and an application may be found at the City of Maumelle website (www.maumelle.org) Human Resources Department page. Mail completed applications to: City of Maumelle, Human Resources Department, 550 Edgewood Drive, Suite 590, Maumelle, AR 72113. For questions, you may contact the Human Resources office at 501-851-2784, ext. 242 between 7 a.m.-5 p.m. Mon.-Fri. EOE. Minority, Women, and Disabled individuals are encouraged to apply. This ad is available from the Title VI Coordinator in large print, on audio, and in Braille at 501-851-2785, ext. 233 or email vernon@maumelle.org.
- **POLICE OFFICER**—Bull Shoals is accepting applications for the position of full-time police officer(s). Candidates must be certified and meet all requirements of CLEST. Benefits include health insurance package, paid vacation, sick leave, life insurance, holidays and LOPFI. Bull Shoals employment application is required and is available at City Hall, 706 C.S. Woods Blvd. or email bsadminasst@suddenlinkmail.com or call 870-445-4775.

- **POLICE OFFICER**—Danville is seeking certified applicants for the position of a full-time Police Officer. Benefits include health insurance package, paid vacation, holiday/sick leave and retirement. Applicants must meet the minimum standards as required by CLEST. Certified officers are preferred. Send resumes to P.O. Box 69, Danville, AR 72833; or email rpadgett@arkwest.com.
- **POLICE OFFICER**—Hamburg is accepting applications for the position of 2 full-time police officers. Candidates must be able to meet all requirements of law enforcement standards and training. Hamburg maintains a residency requirement for full-time officers. Benefits include health insurance package, paid vacation, sick leave and APERS retirement. Certified preferred. For applications contact Chief Tommy Breedlove at 870-853-8600.
- **FOR SALE**—2010 Dodge Charger Police Package Car. Approx. 85,000 miles. Vehicle is fully equipped with light bar, siren and prisoner partition. It also has a Jotto Desk Console. The vehicle has a 5.7 liter V-8 engine with approx. 15,000 miles still left under factory warranty. Please call Chief Collier with the Caddo Valley Police Department to inquire. \$9,500 OB0.
- **FOR SALE**—Mena Water Utilities is seeking sealed bids in the sale of a standby generator. The generator is a 1994 Katolight D300FRX4 300 KW 60 Hz diesel generator with a 2 cycle Detroit V6. Generator is a Marathon model 433S1370. Generator is in working condition. Diesel motor needs work. Buyer is responsible for all removal costs. Inspections can be arranged by calling 479-394-2761. Bids must be submitted in sealed envelopes clearly marked "Generator Bids" and received at the Mena Water Utilities office, 701 Mena St., no later than 2 p.m. Oct. 27, at which time sealed bids will be opened and read aloud. Mena Water Utilities reserves the right to reject any and all bids, to waive all formalities, and to award the bid deemed most advantageous to the Utility.
- **WANTED: TRAFFIC LIGHT POLES**—Mountain Home is in need of about 20 sets of old traffic light poles with arms (post and arm). If anyone has any of these and are willing to part with them, Mountain Home would be interested in purchasing them. Please contact Mayor David Osmon at mayor@cityofmountainhome.com. Call 870-425-5116 (office) or 870-421-2980 (cell).

Visit Us. www.arml.org





THE ARKANSAS LOW PRICE LEADER... CHECK OUT OUR FLEET FUELING PROGRAM.

Accepted at over 3,600 Arkansas fueling and service locations... Plus save even more at 61 Arkansas and over 1,200 Murphy USA/Murphy Express locations chainwide!

MURPHN

EXPRESS



Control, Convenience, Savings & Volume Rebates

61 Arkansas locations and growing...

PROUD TO BE AN

COMPANY

RKANSAS

For more information, please call Luanne Lampman @ 870.881.6736 or log onto www.murphyusafleet.com

OVERACHIEVING UNDERWRITERS.

Since Raymond James and Morgan Keegan joined forces, our commitment to public finance and our ability to deliver customized, comprehensive solutions to municipal and not-for-profit



Proudly serving Arkansas issuers since 1931.

issuers nationwide are stronger than ever before. As a senior manager of municipal bond offerings, Raymond James consistently ranks among the top 10 underwriters in the nation. And more important, we remain a leading underwriter in Arkansas, where we have proudly served our issuer clients since 1931. We strive to consistently provide innovative solutions to meet clients' unique financing needs – solutions that help fund progress and

make our communities even better places to live. When it comes down to it, we're as committed to building strong, vibrant communities as we are to building a strong, vibrant firm – around the country or right here in the great state of Arkansas.

Let us put our experienced local team and deep resources to work for you.

Little Rock Public Finance 100 Morgan Keegan Drive, Suite 400 • Little Rock, AR 72202 • 501.671.1339

RAYMOND JAMES®